FAI Sporting Code



Fédération Aéronautique Internationale

Section 7B – Class O

PARAGLIDERS (less Accuracy) CLASS III

2015 Edition Effective 1st May 2015

Maison du Sport International Av. de Rhodanie 54 CH-1007 Lausanne (Switzerland) Tél. +41 (0)21 345 10 70 Fax +41 (0)21 345 10 77 E-mail: sec@fai.org Web: www.fai.org Editor's note: The FAI Sporting Code for Hang Gliding (hang gliders and paragliders) consists of the General Section and Section 7 combined. In cases of doubt, consult the General Section to establish the principles before applying the specific rules which appear in this Section 7.

Hang gliding (hang gliding and paragliding) is a sport in which both men and women participate. Throughout this document the words "he", "him" or "his" are intended to apply equally to either sex unless it is specifically stated otherwise.

FEDERATION AERONAUTIQUE INTERNATIONALE MSI - Avenue de Rhodanie 54 – CH-1007 Lausanne – Switzerland

Copyright 2015

All rights reserved. Copyright in this document is owned by the Fédération Aéronautique Internationale (FAI). Any person acting on behalf of the FAI or one of its Members is hereby authorised to copy, print, and distribute this document, subject to the following conditions:

- 1. The document may be used for information only and may not be exploited for commercial purposes.
- 2. Any copy of this document or portion thereof must include this copyright notice.
- 3. Regulations applicable to air law, air traffic and control in the respective countries are reserved in any event. They must be observed and, where applicable, take precedence over any sport regulations

Note that any product, process or technology described in the document may be the subject of other Intellectual Property rights reserved by the Fédération Aéronautique Internationale or other entities and is not licensed hereunder.

RIGHTS TO FAI INTERNATIONAL SPORTING EVENTS

All international sporting events organised wholly or partly under the rules of the Fédération Aéronautique Internationale (FAI) Sporting Code¹ are termed *FAI International Sporting Events*². Under the FAI Statutes³, **FAI owns and controls all rights relating to FAI International Sporting Events**. FAI Members⁴ shall, within their national territories⁵, enforce FAI ownership of FAI International Sporting Events and require them to be registered in the FAI Sporting Calendar⁶.

An event organiser who wishes to exploit rights to any commercial activity at such events shall seek prior agreement with FAI. The rights owned by FAI which may, by agreement, be transferred to event organisers include, but are not limited to advertising at or for FAI events, use of the event name or logo for merchandising purposes and use of any sound, image, program and/or data, whether recorded electronically or otherwise or transmitted in real time. This includes specifically all rights to the use of any material, electronic or other, including software, that forms part of any method or system for judging, scoring, performance evaluation or information utilised in any FAI International Sporting Event⁷.

Each FAI Air Sport Commission⁸ may negotiate agreements, with FAI Members or other entities authorised by the appropriate FAI Member, for the transfer of all or parts of the rights to any FAI International Sporting Event (except World Air Games events⁹) in the discipline¹⁰, for which it is responsible¹¹ or waive the rights. **Any such agreement** or waiver, after approval by the appropriate Air Sport Commission President, shall be signed by FAI Officers¹².

Any person or legal entity that accepts responsibility for organising an FAI Sporting Event, whether or not by written agreement, in doing so also accepts the proprietary rights of FAI as stated above. Where no transfer of rights has been agreed in writing, FAI shall retain all rights to the event. **Regardless of any agreement or transfer of rights, FAI shall have, free of charge for its own archival and/or promotional use, full access to any sound and/or visual images of any FAI Sporting Event**. The FAI also reserves the right to arrange at its own expense for any and all parts of any event to be recorded, filmed and /or photographed for such use, without payment to the organiser.

1 2	FAI Statutes,FAI Sporting Code, Gen. Section,	• •
3	FAI Sporting Code, Gen. Section,	•
4	FAI Statutes,	Chapter 2,
5 6	FAI By-Laws,	
7	FAI Statutes,	
8	FAI By-Laws,	
9	FAI Statutes,FAI Sporting Code, Gen. Section,	
10		
11	FAI Statutes,	
12	FAI Statutes,	

para. 1.6 para 3.1.3. para 1.8.1 para 2.1.1; 2.4.2; 2.5.2 and 2.7.2 para 1.2.1 para 2.4.2.2.5 paras 1.2.2 to 1.2.5 paras 5.1.1, 5.2, 5.2.3 and 5..2.3.3 para 3.1.7 paras 1.2. and 1.4 para 5.2.3.3.7 para 6.1.2.1.3

TABLE OF CONTENTS

1 INT	RODUCTION	13
1.1	Description	13
1.2	Conjunction	13
1.3	General Section	13
1.4	Development of Sub-Sections	13
1.5	General requirements for hang gliders and paragliders	13
1.5	.1 Definitions of hang gliders, as per General section.	13
1.5	1.5.1.1 Hang glider classes.2 Start of paraglider flight	
	Competition Flight Definitions	
1.6 1.6		
	L RECOGNISED 1 st CATEGORY EVENTS	
2.1	General rules	
2.2	World and Continental Championships	15
2.3	Aerobatic Events	15
2.4	Authority and Bids	
2.4 2.4		
2.4		
2.4		
2.4	.5 Screening of Bids	15
2.4		
2.4	.7 Invitations to Participate	16
2.5		
2.5		
2.5 2.5		
2.5		
2.5		
	2.5.5.1 Minimum score	16
	2.5.5.2 Cut in numbers	
	2.5.5.3 Extension of flying	
2.5	2.5.5.4 Task validity .6 Protests	
2.5		
2.5		
2.6	Local Regulations	17
2.6		
2.6	.2 Entry Forms and Local Regulations	17
2.6		
2.6 2.6	5 5	
2.7	Responsibilities of the Competition Organising Team	
2.7 2.7		
2.1	2.7.2.1 The Safety Director	
	2.7.2.2 Safety Director Responsibilities	18
	2.7.2.3 Pilot Entry	18
2.7		
2.7 2.7		
2.7	•	
2.7		

2.7.8	Action in the event of a casualty or serious accident	19
2.8 Pr	ogramme and Facilities	19
2.8.1	Provision of information	
2.8.2	Website	
2.8.3	Ceremonies	19
2.9 St	ewards and Jury	
2.9.1	Powers and description	
2.9.2	Appointment of Stewards.	
2.9.3 2.9.4	Appointment of Jury Authority of Stewards.	
2.9.4	Authority to Stop Event.	
2.9.6	Funding of Jury and Stewards	
	9.6.1 By the Competition Organiser	20
	9.6.2 By CIVL	
2.9.7	Equipment	20
2.10	Team Leader Responsibilities	
2.10.1		
2.10.2		
2.10.3		
2.11	Multiplace Gliders	21
2.12	Insurance	21
	Contest Numbers	
2.14	Registration and Scrutinising	21
2.15	Briefing	21
2.16	Team Leaders' Meetings	21
	Operational Regulations	
2.17.1		
2.17.2		
2.17.3	Pre flight check	22
2.18	Flight Safety	22
2.18.1	Safety Briefing	22
2.18.2		
2.18.3	, ,	
2.18.4 2.18.5		
2.18.6		
2.18.7	I	
2.18.8		
2.18.9		
	18.9.1 Suspension	
	18.9.2 Cancellation 18.9.3 Stopping	
	18.9.4 Announcement	
2.18.1		
2.18.1		
2.18.1	<i>y</i> 5	
2.18.1		
	18.13.1 In Flight 18.13.2 On Landing	
۔∠ 2.18.1	•	
-	Test Flying	
	External Aid to Competitors	
2.20.1 2.20.2	0	
2.20.2		
	Retrieving	
∠. ∠	กอน เองแหง	∠4

2.22	Rest Days	24
2.23	Championship Tasks	24
2.23		
2.23		
2.23		
2.23	5	
2.24	Launch Systems and Management	
2.24		
2.24 2.24		
2.24		
2.25 2.25	Start of a Task	
2.25		
2.25		
2.26	Flying the Task	25
2.26		
2.26	5.2 Control at starts, goals and turn points	25
2.26	5.3 Speed Section	25
2.27	Out Landings	25
2.28	Goal In Soaring Competition	
2.28		
2.28		
2.29	Flight Boundaries	
2.29	•	
2.29	0.2 Controlled Airspace	
2.30	Unsporting Behaviour	
3 ENT	RY TO 1 st CATEGORY EVENTS	27
3.1 I	Maximum Entry	27
3.2	National entry	27
3.2.1	1 Team Size	
3.2.2		
3.2.3	0	
3.2.4		
	Additional Entries	
3.3.	0 1	
3.3.2	2 Pilots from Other Continents	27
	Eligibility to Compete	
3.4.		
3.4.2 3.4.3		
3.4.4	8 8	
3.4.		
3	3.4.5.1 Competition Organisers' responsibilities	
3.5	Exceptions to Pilot Qualification Requirements	
3.5.		
3.5.2	2 Guideline for approval	
	L RECOGNISED 2 ND CATEGORY EVENTS	20
4.1 (General Rules 1 Conflict	
4.1.		
4.1.3		
4.1.4	,	
4.1.	5 Sporting Licence	
4.1.6	6 World Pilot Ranking Scheme	

4.2	Requirements	
4.2 4.2		
4.2		
4.2		
4.2		
4.2		
4.2		
4.3		
4.3	3.1 Maximum Numbers	
4.4	Results	
4.4		
4.4		
4.4		
4.4	4.5 Finality of Results	31
4.5	Safety	31
		~~
5 SC	CORING 1 st Category events	32
5.1	General	32
5.2	Scoring Systems and Formula	
5.2	• •	
5.2		
5.2 5.2		
5.3	Non-Scoring	
5.3 5.3		
5.3		
5.4	Compensating Scores	.32
5.4		
5.4		
5.5	Score sheets	33
5.6	Competition Validity	
5.7 5.7	List of Penalties 7.1 Permitted Penalties	
5.7		
5.7	7.3 Specific Penalties	33
5.8	The World Pilot Ranking System (WPRS)	34
6 SA		35
6.1	1 st Category Events	35
6.1	1.1 Amount of Fees	35
	1.2 New Events	
	1.3 Method and Timing of Payment	
6.2	2 nd Category Events	35
6.3	Payment of Fees	35
_		
7 PR	RE-FLYERS (WIND DUMMIES) & OTHER FLYERS	36
7.1	Objective	36
7.2	Timing of Flights	36
7.3	Limit of Flights	
7.4	Status and Expertise	36

7.5	Other Flyers	
7.5		
7.5 7.5		
7.6	Meet and Safety Directors	36
8 SA	MPLE LOCAL REGULATIONS	.37
8.1	Purpose	38
8.2	Programme	
8.3	Officials	
o.s 8.4	Local Regulations	
0.4		. 50
9 GU	IDELINES FOR ASSISTANCE TO A PILOT IN DANGER	.44
9.1	Rescue Actions in Competition	44
9.1		
9.1	0	
9.1 9.1	5 7 1	
9.1		
9.1		
9.1	.7 Further information to give to organization on reaching the injured pilot	44
9.1		
9.1	.9 Once discovered	45
10 D	ARTICIPANT INCIDENT POLICY	46
10.1	Policy	46
10.2	Procedure	46
10.3	Lesser Offences	46
10.4	Serious Offences	46
10.		
		47
11 E(QUIPMENT SAFETY STANDARDS & DOCUMENTATION	.47
11.1	Paragliders and Associated Equipment	47
11.		
	11.1.1.1 Airworthiness	
	11.1.1.2 Classification of Paragliders11.1.1.3 Proof of Airworthiness	
	11.1.1.4 Pilot Experience Declaration	
11.		
11.		
11.		
11.		
11.		
11.2	Other Equipment	
11.		
11.	2.2 Helmets	. 40
12 AI	DVICE ON PREPARING A PROTEST	.51
12.1	Hierarchy of Rules	51
12.2	Procedure	51
13 AV	WARDS CEREMONIES AT 1 st CATEGORY EVENTS	.52
13.1	Introduction	
13.2	Award Ceremony Procedure	
	2.1 Preparation	

13.2.3 13.2.4 13.2.5	Order of Presentation Procedure FAI Diplomas Additional Persons	52 53
14 RULES	FOR GPS FLIGHT VERIFICATION	. 54
14.1.1 14.1.2 14.1.3	neral	54 54 54
14.1.4 14.2 GP	IGC Standard Equipment S use	
14.2.1 14.2.1 14.2.2 14.2.3 14.2.4	Back-up GPS Multiple Tracklogs Tracklog Submission Registration of GPS Units	54 54 54
14.3 GP	S Data	54
14.3.1 14.3.2	Pilot Tracklog Requirements Missing track log	
	neral Verification Rules	
14.4.1 14.4.2 14.4.3 14.4.4 14.4.5 14.4.5	Minimum Track-Log Points Minimum Track-Log Evidence Missed Features Time based disputes Airspace Infringement and Cloud Flying	55 55 55 55
	Rejection of Tracklog Die Responsibilities	
14.5.1 14.5.2 14.5.3	GPS Equipment Operating Parameters Landing Verification Form	55 55
15 THERM	ALLING RULES & TECHNIQUES	. 56
15.1 Aq	gressiveness	EE
•	-	
15.2 En	- tering a thermal	56
15.2 En	-	56 56
15.2 En 15.2.1 15.2.2	t ering a thermal First rule	56 56 56
15.2 En 15.2.1 15.2.2 15.3 Mu	t ering a thermal First rule Second rule	56 56 56
15.2 En 15.2.1 15.2.2 15.3 Mu 15.4 Ge	tering a thermal First rule Second rule Itiple Cores	56 56 57 57
15.2 En 15.2.1 15.2.2 15.3 Mu 15.4 Ge 16 COMP 16.1	tering a thermal First rule Second rule Itiple Cores neral Rules ETITION SAFETY PRESENTATION	56 56 57 58 59 59
15.2 En 15.2.1 15.2.2 15.3 Mu 15.4 Ge 16 COMP Ge 16.1 Ge 16.2 Sat 16.2.1 16.2.1 16.2.1 16.2.1	tering a thermal First rule	56 56 57 57 59 59 59 59 59
15.2 En 15.2.1 15.2.2 15.3 Mu 15.4 Ge 16 COMP Ge 16.1 Ge 16.2 Sat 16.2.1 16.2.1 16.2.1 16.2.1 16.2.1 16.2.1 16.2.1 16.2.1	tering a thermal First rule Second rule Itiple Cores	56 56 57 57 58 59 59 59 59 59 59
15.2 En 15.2.1 15.2.2 15.3 Mu 15.4 Ge 16 COMP 16.1 Ge 16.2 Sat 16.2.1 16.2.1 16.2.1 16.2.2 16.2.2 16.2.2 16.2.2 16.2.2 16.2.2 16.2.2 16.2.2 16.2.2 16.2.2	tering a thermal	56 56 57 57 59 59 59 59 59 59 59 59 59 59 59
15.2 En 15.2.1 15.2.2 15.3 Mu 15.4 Ge 16 COMP 16.1 Ge 16.2 Sat 16.2.1 16.2 Sat 16.2.1 16.2.1 16.2.1 16.2.2 16.2.2 16.2.2 16.2.2 16.2.2 16.2.2 16.2.2 16.2.2 16.2.2 16.2.2 16.2.2 16.2.2 16.2.2	tering a thermal	56 56 57 58 59 59 59 59 59 59 59 59 59 59 59 59
15.2 En 15.2.1 15.2.2 15.3 Mu 15.4 Ge 16 COMP 16.1 Ge 16.2 Sat 16.2.1 16.2.1 16.2.1 16.2.1 16.2.1 16.2.1 16.2.2 16.2.2 16.2.3 16.2.3	tering a thermal First rule	56 56 57 58 59 59 59 59 59 59 59 59 59 59 59 59 59 59
15.2 En 15.2.1 15.2.2 15.3 Mu 15.4 Ge 16.1 Ge 16.2.1 16.2.1 16.2 Sat 16.2.1 16.2.1 16.2.2 16.2.1 16.2.3 16.2.2 16.2.4 16.2.2 16.2.5 16.2.2 16.2.2 16.2.2 16.2.3 16.2.3 16.2.4 16.2.3 16.2.5 16.2.3 16.2.5 16.2.3 16.2.5 16.2.3 16.2.5 16.2.3 16.2.5 16.2.3 16.2.5 16.2.3	tering a thermal	56 56 57 58 59 59 59 59 59 59 59 59 59 59 59 59 59 59 59 59
15.2 En 15.2.1 15.2.2 15.3 Mu 15.4 Ge 16 COMP 16.2 16.1 Ge 16.2 Sat 16.2.1 16.2.1 16.2.1 16.2.1 16.2.1 16.2.1 16.2.2 16.2.2 16.2.3 16.2.3 16.2.4 16.2.5	tering a thermal First rule	56 56 57 58 59 59 59 59 59 59 59 59 59 59 59 59 59 59 60 60 60

INDEX

2nd Category - total pilots	.29
2nd Category events	
Abusive behaviour	
Acceptance check	
Additional entries	
Additional tasks	
Aggressiveness in thermals	
Airfields	
Airspace	
Airspace	
Airspace infringements	
Airworthiness affidavit	
Alteration to rules	
Alternative tasks	
Assistance to a pilot	
Awards ceremony	
Ballast	
Behaviour of participants Bid safety	.47
Bidding for competitions	
Briefings	
Cancellation or stopping of a task	
Category 2 Events	
Certified glider statement	
Championship duration	.43
Championship entry form	
Championships	
Chart	
Ghan	. 17
	17
CIVL Bureau18,	
CIVL Bureau	55
CIVL Bureau	55 .48
CIVL Bureau	55 .48 .13
CIVL Bureau	55 .48 .13 .14
CIVL Bureau	55 .48 .13 .14 .14
CIVL Bureau	55 .48 .13 .14 .14 .14
CIVL Bureau	55 .48 .13 .14 .14 .14 .14
CIVL Bureau	55 .48 .13 .14 .14 .14 .14 .22
CIVL Bureau	55 .48 .13 .14 .14 .14 .14 .22 .22
CIVL Bureau	55 .48 .13 .14 .14 .14 .14 .22 .22 .47
CIVL Bureau	55 .48 .13 .14 .14 .14 .22 .22 47 .17
CIVL Bureau	55 .48 .13 .14 .14 .14 .22 .22 47 .17 .24
CIVL Bureau	55 .48 .13 .14 .14 .14 .14 .22 .22 .47 .17 .24 .33
CIVL Bureau	55 .48 .13 .14 .14 .14 .14 .22 .22 .22 .17 .24 .33 .19
CIVL Bureau	55 .48 .13 .14 .14 .14 .22 .22 47 .17 .24 .33 .19 .21
CIVL Bureau	55 .48 .13 .14 .14 .14 .22 .22 47 .17 .24 .33 .19 .21 21
CIVL Bureau	55 .48 .13 .14 .14 .14 .22 .22 .22 .17 .24 .33 .19 .21 .15
CIVL Bureau	55 .48 .13 .14 .14 .14 .22 .22 .47 .17 .24 .33 .19 .21 .15 .25
CIVL Bureau	55 .48 .13 .14 .14 .14 .14 .22 .22 .47 .17 .24 .33 .19 .21 .25 .48
CIVL Bureau	55 .48 .13 .14 .14 .14 .14 .22 .22 .47 .17 .24 .19 .21 .25 .48 .22
CIVL Bureau	55.48 .13 .14 .14 .14 .14 .22 .22 .47 .24 .15 .25 .48 .22 .32
CIVL Bureau	55.48 .13 .14 .14 .14 .14 .22 .22 .47 .24 .15 .25 .48 .22 .38
CIVL Bureau	55.48 .13 .14 .14 .14 .14 .22 .22 .17 .23 .19 .21 .25 .38 .14
CIVL Bureau	55.48 .13 .14 .14 .14 .14 .22 .22 .47 .17 .23 .19 .21 .25 .48 .22 .38 .14 .32 .38 .14 .32 .38 .14 .32 .38
CIVL Bureau	55.48 .13 .14 .14 .14 .14 .22 .22 .47 .17 .23 .19 .21 .25 .48 .22 .38 .14 .32 .22 .38 .14 .32 .22 .38 .14 .32 .22 .38 .14 .22 .22 .38 .14 .22 .22 .24 .24 .25 .25 .25 .25 .25 .25 .25 .25 .25 .25
CIVL Bureau	55.48 .13 .14 .14 .14 .14 .22 .22 .47 .17 .23 .19 .21 .25 .48 .12 .22 .38 .14 .22 .22 .38 .14 .22 .22 .38 .14 .22 .22 .38 .14 .22 .22 .38 .14 .22 .22 .24 .24 .25 .24 .24 .25 .25 .25 .25 .25 .25 .25 .25 .25 .25
CIVL Bureau	55.48 .13 .14 .14 .14 .22 .27 .17 .24 .17 .21 .25 .48 .22 .38 .14 .32 .22 .38 .14 .32 .22 .38 .14 .32 .22 .38 .14 .32 .22 .38 .14 .32 .22 .38 .15 .32 .32 .33 .34 .32 .22 .33 .34 .32 .22 .33 .34 .32 .22 .33 .34 .32 .22 .33 .34 .32 .22 .33 .34 .32 .22 .33 .34 .32 .22 .33 .34 .34 .32 .22 .33 .34 .34 .32 .22 .33 .34 .34 .32 .22 .33 .34 .34 .32 .22 .33 .34 .34 .32 .22 .33 .34 .34 .32 .35 .35 .35 .35 .35 .35 .35 .35 .35 .35
CIVL Bureau	55.48 .13 .14 .14 .14 .14 .22 .27 .17 .24 .17 .25 .48 .22 .38 .14 .32 .22 .38 .14 .32 .22 .38 .14 .32 .22 .38 .14 .32 .22 .38 .14 .32 .22 .38 .33 .14 .32 .22 .22 .33 .14 .33 .22 .22 .33 .34 .22 .22 .38 .33 .34 .32 .22 .22 .33 .34 .33 .22 .23 .33 .22 .23 .33 .22 .23 .33 .22 .23 .33 .22 .23 .33 .22 .23 .33 .3
CIVL Bureau	55.48 .13 .14 .14 .14 .14 .22 .47 .124 .15 .25 .48 .222 .38 .122 .238 .122 .238 .132 .222 .238 .132 .222 .238 .132 .222 .238 .132 .222 .238 .232 .238 .232 .238 .232 .238 .232 .238 .232 .238 .232 .238 .232 .238 .238

Entry qualifications - exemptions	28
Extension of flying	
FAI bank account details	
FAI Officials – CIVL funding	.20
FAI Officials – Organiser funding	
Failed Take-off	.25
First category events13	, 15
Fitness	.22
Flight boundaries	
Flight verification system approval	
Free fliers	
General Section2, 13	. 15
Glider transport	
Glossary	
GPS	
GPS co-ordinates	.45
GPS datum and co-ord format	
GPS equipment	
GPS flight verification	.55
Gyro instruments	.22
Hang gliders	
Helmet and parachute	
Helmets	.49
Help in navigation	.24
Host nation responsibility	
Host nation team	
IGC equipment	
Injured pilot	.45
Insurance	. 39
Jury20, 38	
Jury President17, 18	, 20
Jury President	, 20 .25
Jury President	, 20 .25 .57
Jury President	, 20 .25 .57
Jury President	20 25 57 24
Jury President	, 20 25 57 24 39
Jury President	20 .25 .57 .24 .39 .25
Jury President	, 20 25 57 24 39 25 , 38
Jury President	, 20 25 27 24 39 25 , 38 37
Jury President	, 20 25 27 24 39 25 , 38 37
Jury President	, 20 25 24 39 25 38 37 33
Jury President	20 .25 .57 .24 .39 .25 .38 .37 .33 .17
Jury President	20 .25 .57 .24 .39 .25 .38 .37 .33 .17 .30
Jury President	20 .25 .57 .24 .39 .25 .38 .37 .33 .17 .30 .36
Jury President	20 .25 .57 .24 .39 .25 .38 .37 .33 .17 .30 .36 .16
Jury President	20 .25 .57 .24 .39 .25 .38 .37 .33 .17 .30 .36 .16
Jury President	20 .25 .57 .24 .39 .25 .38 .37 .33 .17 .30 .36 .16 .16
Jury President	,20 25 57 24 39 33 33 37 30 36 16 21
Jury President	,20 .25 .57 .24 .39 .25 .38 .37 .30 .36 .16 .21 .42
Jury President	, 20 25 57 24 39 25 33 17 30 16 21 21 20
Jury President	,20 25 57 24 39 25 38 37 33 17 30 36 16 21 20 15
Jury President	,20 25 57 24 39 25 38 37 33 17 30 36 16 21 20 15
Jury President	, 20 25 57 24 39 25 38 37 33 17 30 36 16 21 20 15 21
Jury President	20 .25 .57 .24 .39 .25 .33 .37 .33 .37 .30 .36 .16 .16 .21 .21 .21 .21 .16
Jury President	20 .25 .57 .24 .39 .25 .38 .37 .33 .37 .30 .16 .16 .21 .20 .15 .21 .21 .25
Jury President	20 .25 .57 .24 .39 .25 .38 .37 .30 .36 .16 .21 .20 .21 .20 .25 .21 .21 .22 .25 .21 .23 .25 .25 .25 .24 .39 .25 .25 .25 .25 .24 .25 .25 .25 .24 .39 .25 .25 .38 .37 .24 .30 .25 .25 .25 .24 .30 .25 .25 .38 .37 .24 .30 .25 .38 .37 .24 .30 .25 .25 .37 .24 .30 .25 .37 .30 .25 .37 .20 .25 .37 .30 .25 .37 .20 .25 .37 .20 .32 .25 .37 .21 .20 .25 .21 .20 .25 .21 .20 .25 .21 .20 .21 .20 .25 .21 .20 .21 .20 .21 .20 .21 .21 .21 .21 .21 .21 .21 .21 .21 .21
Jury President	20 .25 .57 .24 .39 .25 .38 .37 .30 .36 .16 .21 .21 .20 .15 .21 .25 .21 .21 .25 .21 .21 .21 .21 .21 .22 .25 .33 .25 .33 .24 .30 .25 .25 .33 .24 .30 .25 .32 .33 .37 .24 .30 .25 .32 .25 .37 .30 .25 .37 .30 .25 .37 .30 .36 .37 .30 .36 .37 .30 .36 .37 .30 .36 .37 .30 .36 .37 .30 .37 .30 .37 .30 .37 .30 .37 .30 .37 .30 .37 .30 .37 .30 .37 .30 .37 .30 .21 .21 .30 .37 .30 .37 .30 .37 .30 .37 .30 .21 .21 .21 .21 .21 .21 .30 .37 .30 .37 .33 .37 .33 .37 .30 .37 .31 .32 .21 .32 .31 .32 .21 .32 .32 .32 .32 .32 .37 .33 .37 .33 .37 .32 .31 .32 .21 .21 .21 .21 .21 .21 .21 .21 .21 .2
Jury President	20 .25 .27 .24 .39 .25 .38 .37 .33 .37 .30 .36 .16 .21 .21 .21 .21 .21 .22 .21 .21 .22 .21 .21
Jury President	20 .25 .27 .24 .39 .25 .38 .37 .30 .36 .16 .21 .21 .21 .25 .21 .21 .25 .21 .21 .22 .25 .21 .22 .25 .33 .25 .24 .30 .25 .25 .24 .30 .25 .25 .32 .25 .33 .33 .25 .21 .25 .25 .24 .30 .25 .25 .32 .25 .25 .33 .25 .25 .33 .25 .21 .25 .33 .25 .21 .25 .25 .25 .25 .25 .25 .25 .25 .25 .25
Jury President	20 .25 .27 .24 .39 .25 .38 .37 .30 .36 .16 .21 .21 .21 .25 .21 .21 .25 .21 .21 .22 .25 .21 .22 .25 .33 .25 .24 .30 .25 .25 .24 .30 .25 .25 .32 .25 .33 .33 .25 .21 .25 .25 .24 .30 .25 .25 .32 .25 .25 .33 .25 .25 .33 .25 .21 .25 .33 .25 .21 .25 .25 .25 .25 .25 .25 .25 .25 .25 .25
Jury President	20 .25 .24 .39 .25 .38 .37 .33 .17 .30 .36 .16 .21 .20 .25 .21 .22 .21 .22 .21 .22 .21 .22 .21 .22 .21 .22
Jury President	20 .25 .27 .24 .39 .25 .37 .33 .17 .30 .16 .16 .21 .21 .25 .21 .21 .22 .25 .21 .21 .22 .25 .21 .24 .25 .25 .24 .25 .25 .24 .25 .25 .24 .25 .25 .25 .24 .25 .25 .25 .24 .25 .25 .25 .25 .25 .25 .25 .25 .25 .25
Jury President	20 .25 .25 .24 .39 .25 .38 .37 .33 .17 .30 .36 .16 .21 .20 .15 .21 .25 .21 .25 .21 .22 .21 .22 .21 .22
Jury President	20 .25 .27 .24 .39 .25 .38 .37 .33 .17 .30 .36 .16 .21 .20 .15 .21 .25 .21 .25 .21 .22 .21 .22 .21 .22 .21 .22 .24 .22 .24 .24 .22 .24 .24 .22 .24
Jury President	20 .25 .25 .24 .39 .25 .38 .37 .33 .17 .30 .36 .16 .21 .25 .21 .22 .21 .25 .21 .22 .21 .22 .21 .22 .21 .22 .22 .21 .22
Jury President	20 25 27 24 39 25 37 30 36 16 21 25 23 37 30 36 21 25 21 225 23 25 23 25 23 25 25 23 25 25 25 25 25 25 25 25 25 25 25 25 25 25 25 25 25 215 25 25 215 220 225 225 220 225 225 220 225 220 225 220 225 220 225 220 225 220 225 220 225 220 225 220 225 220 225 220 225 220 225 220 225 225 220 225 225 220 225 2200 2200 2200 2200 2200 2200 2200 2200 2200 2200 2200 2200 2200 2200 220
Jury President	20 25 27 24 39 25 37 30 36 16 21 25 23 37 30 36 21 25 21 225 23 25 23 25 23 25 25 23 25 25 25 25 25 25 25 25 25 25 25 25 25 25 25 25 25 215 25 25 215 220 225 225 220 225 225 220 225 220 225 220 225 220 225 220 225 220 225 220 225 220 225 220 225 220 225 220 225 220 225 220 225 225 220 225 225 220 225 2200 2200 2200 2200 2200 2200 2200 2200 2200 2200 2200 2200 2200 2200 220

Pre flight check	22
Pre-flyers	
Proof of airworthiness	48
Protest fee	16
Protest procedure	52
Protest, advice on preparing	52
Protests	
Punishment	47
Qualification deadline	28
Radios	24, 39
Registration	21, 39, 48
Regulations	16
Re-launches	39
Rescue	45
Rest day	24
Result deadlines	30
Results	
Results final	
Results format	
Retrieves	,
Safety	
Safety - communications	
Safety - equipment	
Safety – personal health	
Safety – site conditions	61
Safety Committee	
Safety meeting	
Safety topics	
Sanction fee- 2nd Category event	35
Sanction fee- first category event	35
Score sheet labelling	
Serious offences	
Speed section	
Sporting Code	
Sporting licence	
Start of a task	25

Start of flight	$\begin{array}{c} 19\\ 20\\ 19\\ 23\\ 26\\ 23\\ 18\\ 0\\ 24\\ 17\\ 1\\ 27\\ 58\\ 24\\ 16\\ 556\\ 54\\ 26\\ 24\\ \end{array}$
time problems	56
Use of GPS	24
Use of live tracking	
Waiver of liability	
Wheels	14
Wind dummies	
Winner	
World Air Games	
World championship	
World or continental	
WPRS	
WPRS points	29

INTRODUCTION

1.1 Description

The general rules for First Category events are contained in the General Section and Section 7 Sporting Codes. Section 7 of the Sporting Code deals with records, proficiency badges, World and Continental Championships for hang gliders and paragliders in all classes.

All sanctioned competitions will strictly follow the class definitions and safety standards contained within Section 7.

1.2 Conjunction

Section 7 is to be used in conjunction with the General Section of the Sporting Code. In the event of ambiguity the General Section takes precedence. For ease of reading and to allow the various disciplines covered by Section 7 to develop individually it is split into four sub-sections:

Hang Gliding (Classes 1, 2, 4 & 5, including short course speed events and aerobatics) Paragliding (Class 3 excluding Paragliding Accuracy but including aerobatics) Paragliding Accuracy Records and Badges (all Classes)

Note: Separate sub-sections may be created in future for sub-disciplines if a regular and viable sequence of Category 1 events develops. Technical aspects of aerobatics are currently published separately in Annexes to both Section 7A (Hang Gliding) and 7B (Paragliding).

1.3 General Section

The following subjects are detailed in the General Section.

FAI authority - responsibilities	(Chapter 1)
Definitions	(Chapter 2)
Penalties - protests	(Chapter 5)
Sporting Licences	(Chapter 8)
Appeals before FAI	(Chapter 9)

The General Section also contains the general principles for the following:

Sporting Events	(3)
Observers and Officials	(4)
World Records	(6)
Flight Measurement and Control	(7)

This Section 7 deals with details of these subjects, which are specific to hang gliding (hang gliders and paragliders).

1.4 Development of Sub-Sections

It shall be considered a general principle of the development of these regulations that they remain consistent throughout the various disciplines except where this is impractical due to basic differences in the Classes or where the traditional format of Category 1 events in a particular discipline require different regulations.

1.5 General requirements for hang gliders and paragliders

1.5.1 Definitions of hang gliders, as per General section.

A glider capable of being carried, foot launched and landed solely by the use of the pilot's legs.

1.5.1.1 Hang glider classes

Class 1: Hang gliders having a rigid primary structure with pilot weight-shift as the sole method of control, and which are able to demonstrate consistent ability to safely take-off and land in nil-wind conditions. Subsidiary controls affecting trim and/or drag are permitted, but only if they operate symmetrically.

Class 2: Hang gliders having a rigid primary structure with movable aerodynamic surfaces as the primary method of control, and which are able to demonstrate consistent ability to safely take-off and land in nil-wind conditions.

Class 3: Hang gliders having no rigid primary structure (paragliders), and which are able to demonstrate consistent ability to safely take-off and land in nil-wind conditions.

Class 4: Hang gliders that are unable to demonstrate consistent ability to safely take-off and/or land in nil-wind conditions, but otherwise are capable of being launched and landed by the use of the pilots legs.

Class 5: Hang gliders having a rigid primary structure with movable aerodynamic surfaces as the primary method of control in the role axis and which are able to demonstrate consistent ability to safely take-off and land in nil-wind conditions. No pilot fairings are permitted. No pilot surrounding structures are permitted, apart from a harness and control frame.

Note: Classes 1, 2, 4 & 5 are not considered further in this Sub-Section of Section 7.

1.5.2 Start of paraglider flight

A paraglider flight shall start by foot launch from a hill or by means of mechanical equipment (aero-tow, winch launch, etc.) except that:

• Wheels or similar aids to take-off and landing are permitted for permanently disabled pilots, provided that non-disabled pilots can fly the glider without them.

1.6 Competition Flight Definitions

These definitions take precedence over the ones given in the General Section.

The definitions that were contained in this section have been removed and are replaced by the definitions in the CIVL GAP – Centralised Cross-Country Competition Scoring for Hang-Gliding and Paragliding document. , Definitions deemed obsolete to cross country competition have been deleted.

1.6.1 Uncompleted flight

A flight is deemed to be uncompleted if:

- An accident occurs during the flight resulting in the death of the pilot within 48 hours, or;
- Any part of the paraglider or its equipment is shed or jettisoned other than permitted jettisonable equipment, ballast or fuel declared in advance.

2 CIVL RECOGNISED 1ST CATEGORY EVENTS

2.1 General rules

The general rules for First Category events are contained in the General Section and Section 7 Sporting Codes. Local Regulations are rules for a particular event and may not conflict with Section 7; they shall be approved by CIVL and not be subsequently changed.

First Category events are World Championships, Continental Championships and World Air Games.

2.2 World and Continental Championships

The purpose of the Championships is to provide safe, fair and satisfying contest flying in order to determine the World or Continental champion, and to reinforce friendship among pilots of all nations.

2.3 Aerobatic Events

Detailed rules for the technical and scoring aspects of aerobatic competition in paragliding appear in S7B - Aerobatic Annex, which for the convenience of pilots is published as a separate document. Competition organisers must read that document in conjunction with this full version of the rules for paragliding 1st Category events and with the General Section of the FAI Sporting Code.

2.4 Authority and Bids

2.4.1 Eligibility to Bid

A World or Continental Championship may be organised only by a NAC accepted by CIVL as competent to run the event. To be eligible, the NAC making the bid shall, as a minimum, have held a national championship or FAI Category 2 competition with a minimum entry of 50 on the proposed site(s) within the last four years before the bid is received. Observers acceptable to CIVL shall either have attended such an event or will be invited to do so before CIVL awards the Championship.

2.4.2 Preliminary Bids

It is strongly recommended that a preliminary bid is received by CIVL three years before the proposed event but receipt of a preliminary bid will not preclude other NACs from submitting a full bid in accordance with 2.4.3.

2.4.3 Detailed Bids

The detailed bid shall be submitted to the CIVL President 4 months prior to the CIVL Plenary at which it will be presented, which should be two years before the proposed event. Bid documents will normally be published as part of the Plenary Agenda, giving time for delegates to study the bid prior to its presentation. Full details of the bid documents and deadlines can be found on the CIVL website at http://www.fai.org/civl-events/organising-events. See also the multi-part 'Practical Guidelines for Organising CIVL/FAI Category 1 Championships' document, on the CIVL website at http://www.fai.org/civl-documents, under Event Organisers.

Even in the case of previously 'un-awarded' championships, there must be at least a year between the bid and the event.

2.4.4 Competition Sites and Flying Area

These should be chosen with safety as the primary consideration. Where airspace restrictions would limit competition flying and the bid organisers anticipate relaxation of these restrictions for the first category event, a letter from the relevant Civil Aviation Authority confirming this must be submitted with the bid.

2.4.5 Screening of Bids

All bids for Category 1 events must be assessed by the appropriate Committee with regards not only to safety, but to all aspects including the experience of the organising team and financial constraints. The Committee will give the organisers the opportunity to revise bid documents if necessary, prior to the final Plenary Agenda deadline. The Committee will give its recommendations on bids reviewed to the Plenary.

2.4.6 Practice Event

Except with the Bureau or Plenary approval, the Competition Organiser must arrange a practice event on the proposed site one year before the Category 1 event and as close to the proposed Championship dates as is practical. CIVL shall appoint a Steward to attend the practice event to provide advice to the organiser and to report on any organisational or site modifications required.

If the practice event cannot take place for any reason the Category 1 event shall be cancelled.

Competition Organisers of all practice events (including Pre-WAG) are to apply for Category 2 status for these events (Chapter 4).

2.4.7 Invitations to Participate

As soon as possible after CIVL awards a Championship, the Competition Organiser must send invitations to participate, with response forms, to all NACs.

2.5 General Organisation

2.5.1 Championship flights

Shall be controlled in accordance with the regulations contained in the Sporting Code (General Section and Section 7) and the published Local Regulations for the event, using Local Regulations master document (Chapter 8).

2.5.2 Duration of Championships

The total period of the Championships shall not exceed 14 days including the opening and the closing ceremony. Provision must be made within this period for competitors to complete all mandatory elements of the Championships. Competitors are subject to all rules relating to championship flying throughout this period, whether flying a task or not.

2.5.3 Minimum Representation

For World Championships a minimum of 4 countries with a total of 8 competitors available to fly during the Championship is required for the title of Champion to be awarded; for Continental Championships, a minimum of 3 countries with a total of 8 competitors is required.

2.5.4 Official Practice Period

Of not less than two and not more than five days immediately preceding the opening of the Championship shall be made available to all competitors. On at least one day a task shall be set, flown and scored under competition conditions except that the scores shall not be counted in the Championship. All competition staff must be present for this task as the aim is to fully test all aspects of the organisation as well as familiarising pilots with competition procedures.

2.5.5 Title of World or Continental Champion.

2.5.5.1 Minimum score

Shall be awarded only if the sum of the daily winner's scores is equal to, or more than 1500 points, as determined by the CIVL GAP scoring formulas.

2.5.5.2 Cut in numbers

If there is to be a cut in the number of competitors during the event, refer to chapter 8.

2.5.5.3 Extension of flying

In the event of continued bad weather a task may be set on the day reserved for the prize-giving, in order to validate the Championship, but the total Championship period may not be extended.

2.5.5.4 Task validity

To count as a Championship task all competitors shall have been given the opportunity of having at least one competition flight in time to carry out the task.

2.5.6 Protests

Shall be dealt with by a nominated International Jury of three members from different nations appointed by CIVL. The time limit within which a protest must be made and the amount of the protest fee shall be stated in the Local Regulations. If the protest is upheld the fee is returned. The protest fee may not be larger than \$50 US, or €50 for Championships held on the European Continent.

2.5.7 The Winner

Shall be the pilot gaining the highest total points. The Team winner shall be the team as defined in the appropriate scoring rules gaining the highest total points.

2.5.8 The FAI Gold, Silver and Bronze Medals

Shall be awarded to the pilots placed first, second and third, with FAI Diplomas for those placed first to tenth. FAI medals will also be awarded to the National Teams placed first, second and third, and if CIVL decides, smaller FAI medals may be awarded to all members of such Teams. All full size FAI medals and any smaller FAI medals awarded up to a maximum of 6+2 will be paid for by CIVL .The organiser is responsible for transportation and any customs costs.

The Competition Organiser may award further trophies and/or prizes. Chapter 13 gives protocols for award ceremonies.

2.6 Local Regulations

2.6.1 The Local Regulations

These are the rules for a specific event prepared by the Competition Organiser for submission to and approval by CIVL. They must use the format in chapter 8 and be sent to the President of CIVL at least eight months before the event. Any version of the Local Regulations published by the Competition Organiser before approval by CIVL must display a clear and prominent statement to that effect. The entry application form and the proposed entry fee stating what is included in the fee shall be sent to CIVL at the same time. As a minimum the following should be included in the fee:

- One map or chart of an adequate scale which must clearly indicate all take offs, landing fields, necessary turn points, restricted airspace and restricted areas. The chart must have a clearly visible grid that matches the GPS co-ordinates used for the competition
- Contest numbers, identity badges and all competition papers

For the minimum possible additional fee to pilots, organisers shall provide:

- Transport of gliders and pilots to and from the take-off site
- Retrieval from out landings along stated routes
- (Optionally) packed lunches or restaurant coupons on each flying day.

2.6.2 Entry Forms and Local Regulations

The entry application forms together with the approved Local Regulations and other information useful to competitors shall be published on the CIVL website and notified to delegates after approval and at least five months before the event. The Competition Organiser may additionally send this documentation direct to FAI member associations. They may also supply competitors with supplementary information on arrival at the championship site but the CIVL Bureau must have approved any matter intended to have the force of a competition rule as a minimum.

2.6.3 Failure to Follow the Time Schedule

Failure to follow the time schedule or procedures may mean non-acceptance of the event.

2.6.4 Changes to Local Regulations

The Competition Organiser shall make any changes to Local Regulations which are necessary to comply with rule changes published in the Sporting Code between the date of approval (by CIVL) of those regulations and the start of the Championship. The published rules and regulations, including supplementary regulations, may not be altered once the competition has officially started. Any additional requirements within the rules needed during the event shall not be applied retrospectively. The CIVL Steward and Jury President must approve any further additions to the Local Regulations and such additions must be approved by a majority of the Team Leaders; only minor or necessary matters may be so approved.

2.6.5 Measurement of Distance

All distance measurements in Local Regulations and task briefings for Category 1 events shall be given in metric units.

2.7 Responsibilities of the Competition Organising Team

2.7.1 The Competition Organiser

After the pre-competition the Competition Organiser must institute the changes requested by the Steward unless the Competition Organiser present a written document explaining why these changes are undesirable. The final agreement between the Competition Organiser and CIVL should include a requirement for a certain minimum number of competition staff personnel.

The Competition Organiser must implement any safety recommendations of the CIVL experts.

At the Plenary prior to the competition, the Bureau will discuss the requirements with the Competition Organiser.

If the Competition Organiser does not implement the requirements, the Jury President may suspend the competition until such a time that the requirements are satisfied.

2.7.2 The Meet Director

The NAC Organising the Championships shall appoint a Meet Director acceptable to CIVL not less than six months before the event. The CIVL Bureau must approve any change of Meet Director. The Meet Director shall take overall operational responsibility for the event including the programme of tasks to be flown. He is also responsible for:

- Publishing a final entry list by the start of briefing on the first flying day.
- Issuing the daily results with minimum delay.
- Reporting the full results, including details of protests or serious problems encountered, to his NAC with copies to FAI and CIVL.

2.7.2.1 The Safety Director

The Competition Organiser shall appoint a Safety Director acceptable to the CIVL Bureau whose sole responsibility is safety. A review of the suitability of the Safety Director should be made by the Steward after the practice event and the bureau may require a replacement Safety Director. The Safety Director must be fluent in both English and the local language. A permanent safety channel and separate telephone numbers must also be allocated for his use. The Safety Director must have knowledge and experience of the site being flown and ideally he must have experience in appropriate competitions.

2.7.2.2 Safety Director Responsibilities

The Safety Director is responsible for monitoring all aspects of safety. These matters include but are not limited to: wind speed, the presence of thunderstorms and other potentially dangerous meteorological conditions. Further duties are to monitor in-air crowding at take-off and the presence of dangerous air traffic. He may also prevent pilots launching with unsafe equipment. He shall have a duty to give a mandatory safety briefing to all pilots prior the commencement of championship flying.

The Safety Director also has a responsibility to attend Task Advisory Committee meetings, monitoring the setting of goals and routes. He should attend Safety Committee meetings and accept input from the Safety Committee. He is also responsible for checking that all pilots have reported back.

The Safety Director should collect incident reports and discuss the incidents with the Steward, present the conclusions at the next pilot briefing and shall submit a consolidated and detailed report to CIVL within a month of the end of the competition.

The Safety Director may stop a task or suspend launch at any point for reasons of safety. He shall report his decisions to the Jury president.

2.7.2.3 Pilot Entry

The Competition Organiser must follow 3.4.5.1 "Competition Organisers' Responsibilities" with regard to pilot entry criteria. Additionally, the organiser shall follow the rules in the Annex for an Aerobatic event.

2.7.3 Task Advisory Committee (TAC)

This shall be a small committee, which will include at least two elected pilots and one FAI Steward. Task setting and selection remains the ultimate responsibility of the Meet Director, but a task will not be flown without prior reference to the TAC.

The Meet Director may replace a Task Committee member after consultation with the other committee members. This may be deemed necessary when a committee member is too late or otherwise not present.

2.7.4 Safety Committee

A Safety Committee must be formed and shall include a minimum of three pilots elected by the Team Leaders. The Safety Committee shall be responsible for evaluating all tasks and advising the Meet Director as to the safety of each proposed task prior to task briefing. All pilots have a duty to monitor the flying operations and report to the Meet Director when conditions become unsafe either on launch or on course. This should be done using the phrases Level-1 (safe), Level-2 (strong) or Level-3 (Too strong), to avoid confusion. No person may be a member of both the Safety Committee and the TAC.

The Meet Director and the Safety Director have the responsibility for determining safe or unsafe flying conditions, while the Safety Committee serves as a check and balance for safety considerations. The ultimate responsibility for a pilot's safety lies with the decisions of the pilot himself and is not guaranteed by the actions or decisions of the Meet Director or the Safety Committee.

The Meet Director may replace a Safety Committee member after consultation with the other committee members. This may be deemed necessary when a committee member is too late or otherwise not present.

2.7.5 Overcrowding

The Meet Director must avoid dangerous overcrowding in the air. As a guide, tasks must be organised in a way that groups of 100 pilots or more would not be together in the air. If the Competition Organiser wishes to exceed this limit, he must substantiate the reasons why this will be safe to the CIVL Plenary. The details shall be covered in Local Regulations

2.7.6 Pre-flyers

Experienced pre-flyers must be available. Further details are in chapter 7.

2.7.7 Emergency medical provisions

An English speaking emergency doctor or medical technician with proper equipment must be available at take off and at a strategic location during the task. A helicopter with rescue equipment must be available. The normal expected response time has to be announced in the bid and in the Local Regulations.

2.7.8 Action in the event of a casualty or serious accident

The Competition Organiser and Meet Director shall follow the procedures outlined in the FAI document "Guidelines in the Event of a Casualty or Serious Accident at FAI Airsports Events" which is sent to all Category 1 event Competition Organisers by the FAI office.

2.8 **Programme and Facilities**

2.8.1 **Provision of information**

The Competition Organiser shall provide all facilities necessary for the satisfactory operation of the Championships and publish the following information, as appropriate, as far in advance as possible:

- Programme of the Championships with dates and times
- Names of the Meet Director, key officials and Stewards
- General operational information, including meteorological, medical and safety arrangements, repair facilities and communication information
- Meteorological facilities including daily forecasts with synoptic charts, and satellite presentation
- Information on likely tasks
- Airspace restrictions and any hazardous considerations
- Accommodation and food arrangements, including facilities for press and visitors
- Plans of airfields or sites to be used, showing flying layout and location of entrances and administrative and domestic buildings, car and trailer parks
- Full list of documents and equipment to be provided by competitors
- A provisional entry list on request
- Details of extra language or interpreting facilities

2.8.2 Website

The Competition Organiser shall provide a competition website at least 6 months before the Championship starting date. It shall give the information listed at 2.8.1 above and details of entry requirements, deadlines and procedures for the Championship. A copy of the Local Regulations should be available for download from the site and a link provided to that document on the FAI/CIVL website. If Local Regulations are posted to the site prior to being approved by CIVL then they should be clearly marked "NOT YET APPROVED BY CIVL".

2.8.3 Ceremonies

The programme for the opening ceremony shall be given in writing to Team Leaders on arrival. The programme for the closing ceremony and prize giving shall also be published, in writing, at least four days in advance of the ceremony.

2.9 Stewards and Jury

2.9.1 Powers and description

These are detailed in the General Section

2.9.2 Appointment of Stewards.

The CIVL shall appoint one or more Stewards in consultation with the event organiser according to the needs of the Championship. If an entry of more than 100 is expected, at least two Stewards may be required. Stewards shall be of different nationalities and not that of the organiser unless specifically authorised by the CIVL Bureau. However, in the event of the last-minute absence of an appointed Steward, a replacement of any nationality, and acceptable to the President of the Jury, may be invited. Stewards must be able to speak English, and have extensive experience of international hang gliding, paragliding or other FAI competitions. At least one Steward should, if possible, be able to speak the language of the organisers. A minimum of one Steward shall be present at each site during competition operations.

2.9.3 Appointment of Jury

CIVL shall appoint an International Jury of three different nationalities. No member of the Jury may belong to the host country unless specifically authorised by the CIVL Bureau.

2.9.4 Authority of Stewards.

The Steward cannot override the decisions of the Meet Director, but the Steward should point out to the Meet Director that his/her actions may fail under a protest.

2.9.5 Authority to Stop Event.

The Steward must report to the Jury President if rules are not being applied or if adequate safety measures are not in place. The Jury President can temporarily stop the event according to the rules of the General Section.

2.9.6 Funding of Jury and Stewards

2.9.6.1 By the Competition Organiser

The Competition Organiser is responsible for travel, accommodation, meals and refreshments for the international Jury and Steward(s). Travel shall be arranged after consultation and agreement with FAI officials. The minimum standards to be provided at the event are:

- An individual room in the equivalent of 2 star hotel, with, when available, air conditioning should the temperatures be above 30°C.
- Suitable dedicated transport for the Jury and Steward(s) must be provided. This transportation will consist
 of two vehicles in proper working order unless the Steward of the practice event deems otherwise. This
 transport will be insured in full for accidental damage liability or the Competition Organiser will indemnify
 the Jury and Steward(s) in respect of such losses.

The Competition Organiser is also responsible for these costs for the Steward at the practice event and may be required to fund the cost of an extra visit by the Steward, or another suitable person appointed by the Bureau. This additional visit will be authorised by the Bureau where it is necessary to confirm that matters, identified as essential after the practice event, have been properly dealt with.

2.9.6.2 By CIVL

CIVL is responsible for payment to the Steward at 1st Category events and authorised practice events of €50 per scheduled competition day, up to a maximum of 16 days, including up to two days prior to the start if the event. CIVL is responsible for payment to the Jury members at 1st Category events of €25 per scheduled competition day, up to a maximum of 14 days. This stipend does not apply to remote juries. Organisers will no longer be required to pay Jury members the €10 daily stipend. These payments are to be made after a correctly completed expenses form is submitted to the FAI Secretariat and approved as required by current CIVL procedures.

2.9.7 Equipment

When needed, the Competition Organiser is responsible for providing Jury and Stewards with one radio compatible with competition frequencies and one cell 'phone compatible with the local system.

2.10 Team Leader Responsibilities

2.10.1 Liaison

The Team Leader is the liaison between the organisers and his team and is responsible for the proper conduct of his team members, for ensuring that they do not fly if ill or suffering from any disability which might endanger others and that they understand the rules.

2.10.2 Authority

The Team Leader has the authority to remove any member of his team from an event.

2.10.3 Accident Reports

Each Team Leader is responsible for submitting a report to the Safety Director for any accident involving a member of his/her team. This shall be submitted prior to the Team Leaders meeting on the day following an accident.

2.11 Multiplace Gliders

In 1st Category events only paragliders carrying one person are allowed.

2.12 Insurance

Documentary proof of insurance as specified by the Competition Organiser on the entry form or in the Local Regulations shall be made available to the organisers before starting to fly from the competition site.

2.13 Contest Numbers

The Competition Organiser shall allocate numbers or letters to each competing glider, which will normally be placed under the centre of the wing, top towards the leading edge. Helmet numbers may also be required.

The size of the figures and the area on the wing to be kept clear for this purpose shall be stated in the Local Regulations.

Failure to display numbers as required is a technical offence and may be penalised accordingly.

2.14 Registration and Scrutinising

On arrival at the Championships site each Team Leader and his team members shall report to the Registration Office to have their documents checked and to receive any supplementary regulations and information. The end of the official Registration Period is considered to be the official start of the Championship.

After the opening of the launch window on the first scheduled competition day no change of pilot or glider may be made except as specified under the conditions of 11.1.3 (Damage to a competing glider).

2.15 Briefing

The Meet Director shall hold a briefing for Team Leaders and/or competitors before each task, at which full meteorological and operational information concerning the tasks shall be given. Task, weather, airspace information, and any special requirements shall be in writing. If possible, a meteorologist prepared to answer questions from pilots shall give weather briefings.

Flight safety requirements given at briefing shall carry the status of regulations.

Briefing may be postponed from the set time in the event of bad weather and further briefing be given if necessary.

All briefings must be conducted in English only.

2.16 Team Leaders' Meetings

Communication between the organisers and competitors is, in addition to daily briefing, normally through Team Leaders' meetings. These shall be held at the Meet Director's initiative but shall also be held within 18 hours if five or more Team Leaders request a meeting.

2.17 Operational Regulations

2.17.1 Compliance with the law.

Each competitor is required to conform to the laws and to the rules of the air of the country in which the Championship is held.

2.17.2 Airworthiness.

Each glider shall be flown within the limitations of its certificate of airworthiness or permit to fly and its manufacturer's published limitations. Any manoeuvre hazardous to other competitors, or the public and unauthorised aerobatics is prohibited.

2.17.3 Pre flight check

Each glider shall be given a pre-flight check by its pilot and may not be flown unless it is serviceable. Pilots shall ensure that they have a proper leg loop check immediately prior to launch.

2.18 Flight Safety

2.18.1 Safety Briefing

It is mandatory for all pilots to attend the Safety Director's briefing (2.7.2.2) prior to the commencement of competition flying.

2.18.2 Dangerous flying conduct

It is the responsibility of every pilot to fly in such a way that personal safety and the safety of others is maintained at all times. The Meet Director may penalise competitors who fail to observe this rule, or exclude them from the results.

2.18.3 All flying banned

Both the Meet Director and the Safety Director have the power to ban flying from the site if a task or day is cancelled due to dangerous conditions.

2.18.4 Helmet and Parachute

A helmet is compulsory. (See 11.2.2)

Pilots must carry a serviceable reserve parachute.

All pilots must carry this reserve parachute plus one more. The latter must be deployable with the opposite hand compared to the main reserve or, even better, with either hand.

As an alternative to two reserve parachutes, a single reserve parachute easily deployable by either hand may be used.

Pilots should make sure that both reserve parachute, main and second, are within the maximum certified weight. Pilots should check and repack their reserves regularly and get used to throwing them while in flight simulators.

2.18.5 Fitness

A pilot may not fly unless he is fit. Any injury, drugs or medication that might affect the pilot's performance in the air must be reported to the Director before flying. Performance enhancing drugs are prohibited (GS 3.11.2).

2.18.6 Pilot competence

Both the Meet Director and the Safety Director, in agreement with the Steward, have the power to exclude from the Championship pilots who demonstrate a lack of the necessary skills for safe launching, flight or landing.

2.18.7 Collision avoidance

Competitors shall at all times adhere to the international rules of the air (*published by ICAO*). Ridge soaring, turning and landing patterns shall be complied with and a proper lookout kept at all times. A glider joining another in a thermal shall circle in the same direction as that established by the first regardless of height separation. All pilots must read and understand the explanation of proper thermal procedures presented in Chapter 17. Failure to follow these guidelines may result in penalties to the pilot concerned including disqualification from the event.

A competitor involved in a collision in the air must not continue the flight if the structural integrity of his glider is in doubt.

2.18.8 Cloud flying

Cloud flying is prohibited and gliders may not carry gyroscopic instruments or other equipment permitting flight without visual reference to the ground. Proven cases of cloud flying will result in a penalty being applied; this will be a zero score for the day of the first offence and exclusion from the remainder of the competition for any subsequent offence.

2.18.9 Suspension, cancellation or stopping of a task

2.18.9.1 Suspension

The Meet Director may suspend the launch if conditions become unsuitable, for safety reasons. If launching is suspended only for a short period, the Meet Director need not cancel the task.

2.18.9.2 Cancellation

The Meet Director may cancel a task before any competitor has taken off if the weather becomes unsuitable or for safety reasons.

2.18.9.3 Stopping

The Meet Director has the power to stop a task after some or all pilots have taken off only in an emergency resulting from hazardous weather or other conditions which could not be avoided by the pilots, and which would endanger their safety.

2.18.9.4 Announcement

When a task has been stopped it is the responsibility of the Meet Director to announce this and the stop time on competition and safety frequencies. In addition this should be notified to participants via Team Leaders. Where possible the announcement should also be repeated on team frequencies.

Stopped tasks are scored according to the rules in CIVL GAP - Centralised Cross-Country Competition Scoring for Hang-Gliding and Paragliding document.

2.18.10 Ballast

A competing glider may carry jettisonable ballast only in the form of fine sand or water. A pilot shall avoid dropping ballast at any time in a manner likely to affect other competing gliders and other third parties. The total weight, including all flight equipment and the glider must not exceed 33 kilograms in addition to the pilots weight. The pilot's weight is defined as body weight when dressed in jeans, shirt and underwear.

2.18.11 Maximum Wind Speed

The Competition Organiser shall include in the Local Regulations a reasonable maximum wind speed in which a task may be flown.

2.18.12 Flying Close to the Ground

The Meet Director must ensure that in normal conditions, in the final glide to goal, all pilots shall have sufficient height to throw their reserve parachutes and land safely if any problem occurs.

2.18.13 Pilot Reporting of Safety

2.18.13.1 In Flight

All pilots have the responsibility to monitor the flying conditions and should report to the Meet Director directly or through the Team Leaders when conditions become unsafe on course. To avoid confusion this should be done using the phrases: Level 1 (safe), Level 2 (strong), Level 3 (too strong).

2.18.13.2 On Landing

The Landing Verification Form (14.5.3) must contain the following and be completed by each pilot as follows:

Tick Boxes or equivalent

1 - Safe
2 - Unsafe for me
3 - Unsafe
Estimated cloud base height at the Start gate
Estimated cloud base height at the end of the task...........

2.18.14 Live Tracking

Live tracking is mandatory in Category 1 cross-country events and practice events. Organisers may request an exemption at the time of bidding, which will be considered by the Paragliding Committee.

2.19 Test Flying

No competitor may take-off during a competition day from the competition site without the permission of the Director.

2.20 External Aid to Competitors

2.20.1 Navigation

Any help in navigation or thermal location by any non-competing aircraft, including competing gliders not in the act of carrying out the task is prohibited. Pre-fliers (Wind dummies) must land or fly in a designated area as soon as possible after task flying has started (see Chapter 7, Pre-fliers).

2.20.2 Radio

Where national law permits, it is mandatory for pilots to carry a radio receiver compatible with the organiser's published frequency for safety communications. This must be switched on in flight and set to either the competition frequency or that of his Team Leader. It is mandatory for all pilots to be able to receive and transmit on the pilot safety frequency.

2.20.3 GPS

The use of GPS or similar positioning systems, by competitors in the air is permitted for navigation, live tracking and flight recording purposes.

2.21 Retrieving

If organisers provide retrieves, the next task may not be started unless all serviceable competing paragliders are retrieved in time to participate.

2.22 Rest Days

The Meet Director may declare a rest day after six consecutive days of flying unless this is the last day of the competitions. The policy on rest days shall be declared before the first competition day.

2.23 Championship Tasks

2.23.1 Task Setting

The Meet Director is to take into consideration the level of the average pilots when setting tasks. The same task shall be set for each pilot in a particular FAI Class.

2.23.2 Additional Tasks

The Competition Organiser may propose additional tasks at the time of making their bid for the Championships provided they have satisfactory experience of the new task(s) in national Championships.

The Meet Director may give alternative tasks at briefing for use if the weather deteriorates, but may not change the task once flying has started.

2.23.3 Re-launch

More than one launch is not normally permitted unless stated in the Local Regulations. When permitted a re-launch pilots will not take priority over other pilots who have not yet launched at all.

2.23.4 Closing Times

The Meet Director shall state at briefing the times at which take-offs, start and turn points and finish lines close. A last-landing time may also be set. If the start is delayed all given times will be delayed by corresponding amounts except that the last-landing time will in no circumstances be later than sunset plus 30 minutes. It may be earlier if local national air regulations or practical considerations so require; this must be stated in the Local Regulations.

2.24 Launch Systems and Management

The Meet Director may use any of the launch systems as agreed by CIVL at the time of the acceptance of the bid to run the Championships. The Local Regulations shall state which is to be used. The Local Regulations must state the minimum length of time that the launch window must be open for the round to be considered valid.

2.24.1 Launch window Open Time.

The launch window open time will be based on the number of competitors and the number of launch points available with a minimum of 30 seconds of safe launch conditions per pilot.

2.24.2 Launch Window Extension Time

Launch window extension time will be specified at the task briefing and will be used if the launch window is required to be closed for safety reasons.

2.24.3 Ordered Launch

At sites not large enough for all the competitors an ordered launch method may be used. If this is used on the first day the order will be according to the WPRS; the following days the competition ranking will be used. In both cases the top 15 male pilots and the top 5 female pilots will have the right to enter the take-off area whenever they wish.

2.24.4 Launch Officials

Where launch lanes or a queuing system is used the Meet Director shall provide a minimum of three launch officials per lane or launch point, whether the launch is ordered or not.

2.25 Start of a Task

2.25.1 General

Starts may be either Air or Ground Starts and may be either a single start time (Race to Goal) or a number of start periods (Elapsed Time Speed Run).

2.25.2 First Start Time

The time between the opening of the Launch Window and the first start time must be at least the minimum launch window open time specified in the Local Regulations plus a realistic period for the pilots to climb and fly to the edge of the start sector.

2.25.3 Other Start System Proposal

A proposed new start system may be used, provided the system has been used successfully in at least one national Championship of similar size to the event for which the bid is being made. The Competition Organiser shall produce his proposals in detail before acceptance of his bid.

2.26 Flying the Task

2.26.1 Failed take-off

Or safety problem immediately after take-off which results in a landing will not count as one of the permitted number of take-offs but the pilot's take-off time will be that of his first take-off attempt.

2.26.2 Control at starts, goals and turn points

At starts, goals and turn points will be made by a method approved by CIVL and detailed in the Local Regulations. Details regarding crossing the finish line are explained in 2.28 below.

2.26.3 Speed Section

In 1st Category competitions the Meet Director should specify finishing the Speed Section before goal to avoid pilots flying fast close to the ground. The minimum distance from goal should be 500m unless there is a valid safety reason to specify otherwise.

2.27 Out Landings

If a pilot lands away from the designated goal for the task he must inform the organisers in person or by telephone, or radio (if permitted), with the minimum delay, at the latest by the closing time for the task. On return to base he must go to retrieve control with his GPS unit. Failure to follow this procedure without good reason may result in the pilot not being scored for the task, or in charges for any rescue services, which have been called out.

Landing evidence shall be from GPS track log as evidenced by an approved GPS flight verification system (Chapter 14, Rules for GPS Flight Verification).

2.28 Goal In Soaring Competition

Two kinds of goal control are possible: with or without a physical line. The Meet Director should use physical finish line as often as possible for several reasons (safety, accuracy, public, media).

2.28.1 Types of Goal

Options are defined in CIVL GAP – Centralised Cross-Country Competition Scoring for Hang-Gliding and Paragliding

2.28.2 Suitability of Goals

Prior to setting goals, including virtual goals, organisers must physically check that there are safe landings and no dangerous obstacles on the approaches and surround area. Manned goals are safer than virtual goals and competition organisers should only use virtual goals in exceptional circumstances. Stewards should consult with the Meet Director to ensure that goal fields are suitable and safe prior to the start of the Championship.

2.29 Flight Boundaries

2.29.1 National Borders

Flights terminating beyond the boundaries of the organisers' country or state shall score only to the point where a straight line between the start point or last turn point and the landing place last cuts the boundary, unless permission to cross such boundaries is given in the Local Regulations.

2.29.2 Controlled Airspace

The organisers shall specify in the Local Regulations and at briefing, controlled airspace or other areas where flight by competing gliders is prohibited or restricted. Such areas shall be precisely marked on published maps and provided as openair.txt format files for display on instruments and scoring check.

Where the pilot's track log is recorded closer than 20m from prohibited airspace, vertically or horizontally, a penalty of 2% of the pilot's task score per meter shall be deducted, resulting in a zero score 30m within the restricted zone. The entire flight from launch to landing will be considered for such violations, regardless of the task being active, the course started or finished.

2.30 Unsporting Behaviour

Unsporting behaviour should be dealt with according to Chapter 10, Participant Incident Policy, and General Section 5.2.

3 ENTRY TO 1ST CATEGORY EVENTS

3.1 Maximum Entry

The maximum number of entries permitted in a 1st Category Championship is 150. The maximum number of pilots constituting a national team is 6. The Local Regulations shall state:

- The maximum number of pilots that may be accepted in the Championship.
- The maximum number of pilots that may be entered by a NAC.
- The number of pilots of each sex who may be entered by a NAC (if required).
- The number of pilots constituting a national team.

3.2 National entry

3.2.1 Team Size

The base team size for all nations is one pilot plus one female pilot. Places left unfilled after a date to be specified in the Local Regulations will be allocated to nations in order from the top nation in the WPRS Nation Ranking down to the last ranked nation; if any places are still available, the process will start at the top again but in this process the place allocated to the one female pilot in the base team size cannot be filled by a male pilot in any round of allocation. This process will continue until the maximum number of pilots is reached or until 60 days before the first planned flying day of the Championship. The nation ranking for this purpose shall be the WPRS Nation Ranking three calendar months before the Championship starts.

3.2.2 Host Nation Team

When a reallocation system is used to increase the size of some teams, the host nation shall have the opportunity of entering the same number of pilots as the top nation except that they may not enter a male as a substitute for the female pilot place allocated in the base team size. These additional pilots must fulfil the stipulated qualification criteria specified in Section 7B and the Local Regulations.

3.2.3 Change of Pilot

After the opening of the launch window on the first scheduled competition day no change of pilot may be made.

3.2.4 The Team Leader

The Team Leader may be a competitor or crew but preferably should be additional to them.

3.3 Additional Entries

3.3.1 Defending Champions

Current Champions, male and female (world and continental) shall be allowed a discretionary entry to defend their title if not selected for their national team by their NAC but they shall not score for their nation.

3.3.2 Pilots from Other Continents

In Continental Paragliding Championships, if any suitable spots remain available one month before the start of the competition, CIVL will accept entries from suitable pilots from other continents. Such pilots will have to fit the general qualification criteria of the meet and will be selected in their WPRS order with one woman pilot accepted for every 4 males that are selected.

3.4 Eligibility to Compete

3.4.1 Qualifications

Qualification criteria for all pilots wishing to compete in a Category 1 competition are:

- If the competitor's country issues pilot licences for paragliding, the pilot must hold a valid licence in that discipline.
- Each competitor shall hold a valid FAI sporting licence issued by his own NAC. Competitors from prospective FAI member countries may use a licence issued by the FAI Secretary General.

3.4.2 Additional requirements

In the 24 months before the ranking reference date, which is 3 calendar months before the Championship starts, a pilot has to have either:

- For **World Championships**, ranked in the top 400 in the World WPRS for paragliding or scored a minimum of 45 WPRS points in any single FAI sanctioned event.

- For **European Championships**, ranked in the top 400 in the European WPRS for paragliding or scored a minimum of 45 WPRS points in any single FAI sanctioned event.

- For other **Continental Championships**, ranked in the top 1500 in the World WPRS for paragliding or scored a minimum of 20 WPRS points in any single FAI sanctioned event.

If a Competition Organiser wishes to set stricter criteria they must be declared with the bid for the event.

3.4.3 Organising Team

No member of an NAC's organising team during a first category event may also be a competitor in that event.

3.4.4 Qualification Date

Pilot qualifications are to be finalised no later than three calendar months prior to the start of the competition.

3.4.5 Responsibility and Procedure for Checking Pilot Qualifications

Qualification is to be checked by 3 parties to avoid unnecessary travel, expense and disappointment in the event that a pilot's entry is rejected due to not meeting the qualification criteria. These are:

- The NAC or National Association/Federation before selecting their team.
- The Competition Organiser.
- The pilot. It is each pilot's responsibility to make sure he/she is qualified.

3.4.5.1 Competition Organisers' responsibilities

- To ensure there is a signed declaration on the entry form that each pilot meets the CIVL qualification criteria.
- To notify NACs of any pilots who do not appear to meet the qualification criteria.

If a pilot does not meet the qualification criteria then, his/her entry cannot be accepted.

3.5 Exceptions to Pilot Qualification Requirements

For any exceptions to pilot qualification requirements, applications must be made by the pilot's NAC, with supporting evidence of the pilot's international competition history. It is the responsibility of the NAC to ensure this is received by the CIVL Competition Coordinator at least 60 days before the Championship.

4 CIVL RECOGNISED 2ND CATEGORY EVENTS

4.1 General Rules

4.1.1 Conflict

The rules for 2nd Category events shall be based, as far as appropriate, on those of 1st Category events and must not conflict with them in principle.

It is underlined that NACs are responsible for managing the sport in their own territories and have the local knowledge to do so. Therefore NACs are best placed to make judgements on which rules are appropriate for their events. 2nd Category competition organisers should make their own decisions within this framework.

2nd Category events that are also practice events for 1st Category events shall be based as far as possible on 1st Category event rules and sample Local Regulations except for the requirement for entry requirements and those for additional FAI officials.

Organisers should be familiar with all aspects of Section 7. Practice events are run to make sure that the organisers are aware of the requirements applicable to a Category 1 Championship and that they can cope with them.

4.1.2 Language

The rules, regulations and information circulated to NACs and competitors or issued during the event shall be in English and, at the discretion of the Competition organiser, in French and/or in the language of the host country. In all interpretations the English language version shall prevail.

4.1.3 FAI Authority

The rules, regulations, programme and all other official documents shall carry the statement of FAI authority and display the FAI logo.

4.1.4 Type of Event

Only competitions defined as International Sporting Events or Open National Championships (GS 3.1.3 & 4) and meeting the requirements below may be sanctioned as CIVL recognised 2nd category events. In order that international competitors will not be at a disadvantage compared with host nation pilots no Category 2 competition may be run as a series with more than one rest day between planned flying days. Multiple competitions for the same FAI Class in the same location with overlapping dates will not be accepted as 2nd Category events, except where the multiple competitions are different sub-classes (Open, Serial, Sport) and the total number of pilots competing in all the sub-classes does not exceed 150 pilots.

4.1.5 Sporting Licence

In Second Category events a competitor must hold a current FAI Sporting Licence.

4.1.6 World Pilot Ranking Scheme

Pilots participating in valid Category 2 events will earn WPRS points under the rules currently in force for that scheme.

4.2 Requirements

4.2.1 NAC Authority

Only events which have the approval of the NAC of the Competition Organiser may be sanctioned as Category 2. If the event is to be held in the territory of another NAC, then the Competition Organiser must also obtain authorisation from that NAC. Written proof of this authorisation must be submitted to FAI/CIVL with the application form.

4.2.2 Notice of Event

Competition Organisers must give a minimum of one month's notice of the event to the CIVL Competition Coordinator.

4.2.3 Application for Sanctioning

The Competition Organiser must provide the following a minimum of 30 days before the event inscription:

- A completed application form to the CIVL Competition Coordinator.
- The sanction fee (6.2) to the FAI together with a copy of the application form.

• URL or e-mail address for international entries and details of fee payment method.

This will enable the event to appear on the FAI calendar and be publicised as a Category 2 event.

4.2.4 Reserve Dates

A Competition Organiser may specify a second set of dates, the reserve dates for the competition. These may be used if the Competition Organiser postpones the competition prior to the event taking place, or if it was not possible to start any tasks during the event (i.e. no pilots launched under competition conditions). The Reserve Dates will be displayed on the FAI event calendar in addition to the primary Competition Dates. This is subject to the following conditions:

- The Competition Organiser notifies the CIVL Competitions Coordinator as soon as the competition is
 postponed, and at the latest within 48hrs of the end date of the competition. (This is so the FAI calendar is
 updated to show that the Reserve Dates are now the actual Competition Dates)
- Any pilot who is unable to attend the reserve rates is entitled to a refund of a minimum of 80% of any entry fee paid. The refund policy shall be stated in the entry regulations for the event.

4.2.5 Re-scheduling

If an event is cancelled and all the pilots are given the opportunity to get their money back, it may be re-scheduled provided that the minimum 30 days notice is given. The time period is measured from the start of the competition.

4.2.6 International Participation

In order to be recognised as a Category 2 event a minimum of 25% of the maximum available places must be set aside for pilots from nations other than that of the Competition Organiser e.g. if the maximum number is 100, 25 of these places will be set aside for international competitors. The registration deadline for foreign pilots shall be no sooner than 15 days before the start of the competition, after that date unused places can be filled at the discretion of the Competition Organiser .

4.2.7 Complaints and Protests

The method and timing limits for complaints and protests shall be stated in the Local Regulations and be in accordance with the FAI General Section. The rights of Appeal to the FAI are defined in Chapter 9 of the General Section and any such appeals should be directed through the NAC of the pilot concerned, except where FAI General Section states otherwise.

4.3 Validation

4.3.1 Maximum Numbers

The maximum number of pilots must not exceed 150, the maximum number permitted in Category 1 events.

4.3.2 Tasks

All competitors shall be set the same tasks, from the same sites on the same days.

4.4 Results

4.4.1 Deadline for Submission

Competition Organisers of Category 2 events must provide official results to the CIVL Competition Coordinator within 7 days of the end of the competition. If results have not been received by that date, CIVL will send a reminder to the Competition Organiser and the NAC concerned at the 7 day point. If no official results are received by the 14 day point, another reminder will be sent and any available unofficial results (obtained from a reliable source) will be added to the WPRS list. If the official results have still not been received by the 30-day point, the unofficial results will be deemed to be final and official.

4.4.2 Format

All results should have the CIVL ID number for each pilot recorded. PDF files are not acceptable but the following formats are acceptable for input to the WPRS:

FSDB file from FS

The full RACE database

An Excel format (.xls or .csv) file with the results in the following order:

Name (First name followed by family name) Nation (IOC abbreviated codes) Total (score) FAI_licence (number) CIVL_Pilot_ID

4.4.3 Task Dropping

Results of competitions which drop tasks will be uploaded using the full number of tasks flown to determine the Ta factor. If a competition organiser drops an entire task for all pilots this is effectively an invalid task and will not be counted towards Ta in the WPRS formula.

4.4.4 Responsibility

Where a 2nd Category event is not organised by or on behalf of a NAC (e.g. PWC events) the hosting NAC is responsible for ensuring that results are submitted on time by the Competition Organisers.

4.4.5 Finality of Results

All results and rankings published on the CIVL website will be deemed to be final after 3 months have elapsed since the last day of the competition.

4.5 Safety

It is recommended that Category 2 events comply with the safety requirements for Category 1 events as well as any additional ones needed for local conditions. If no separate Safety Director is appointed for a Category 2 event the Meet Director must give a safety briefing to all pilots prior to the commencement of flying.

5 SCORING 1ST CATEGORY EVENTS

5.1 General

The detailed rules for scoring 1st Category competitions are now contained in the document CIVL GAP - Centralised Cross-Country Competition Scoring System for Hang-Gliding and Paragliding. In case of conflicts between this document and the CIVL GAP document then the CIVL GAP document shall take precedence.

5.2 Scoring Systems and Formula

5.2.1 Competition Scoring

The object of the scoring program is to reward pilots for their performances as fairly as possible. A scoring program that has been approved by CIVL (5.2.2) which implements the latest, CIVL approved, GAP formula as defined by the most current edition of "CIVL GAP" must be used for competition scoring. The latest edition of "CIVL GAP", which describes the current version of the GAP formula, is available from the FAI office or from the CIVL website.

5.2.2 Approved Programs

The FS (Flight Scoring) program is approved by CIVL. It is available free of charge at: http://fs.fai.org

5.2.3 Nominal Parameters

The nominal scoring parameters, as defined by "CIVL GAP", must be published in writing by the organisers prior to the start of the first task. They must not be changed after the start of the first task.

5.2.4 Use of Filters

Some scoring programs permit the use of filters when calculating results. In Category 1 events where guest pilots are permitted e.g. Continental Championships, guest pilots may not be filtered out when calculating results as they will already have affected relative performances by their presence during the task and may also have affected the lead coefficient in the flight verification program.

5.3 Non-Scoring

5.3.1 Did Not Fly

A pilot who is present at the launch site for the task but decides not to fly scores zero and shall be indicated as DNF on the score sheet.

5.3.2 DSQ

A pilot who is disqualified is to score zero and be indicated as DSQ on the score sheet for that task and all subsequent tasks.

5.3.3 ABS

A pilot who withdraws due to illness or accident shall be marked as ABS (absent) for all subsequent tasks and no longer counted in the group or class for the purposes of scoring for each task that he or she remains unfit to fly. A pilot who withdraws due to an equipment problem may also be marked as ABS subject to approval by the Safety Director; any such pilot is to continue to be shown as ABS for subsequent tasks until the Safety Director has approved repaired or replacement equipment.

5.4 Compensating Scores

5.4.1 Assisting a pilot in danger

A competitor who lands or limits his flight specifically to help a pilot in danger must not be disadvantaged by this action. However, points awarded in compensation are at the discretion of the Meet Director who is required to take all the circumstances into consideration before awarding them. For guidelines to procedures concerning pilots in danger, see Chapter 9, Guidelines for Assistance to a Pilot in Danger. It may be a fair solution to award a pilot the average of their task scores to date, normalised.

5.4.2 As a Result of Complaint or Protest

If a protest from a pilot or group of pilots is upheld, the Jury must consider compensating affected pilots, bearing in mind the rights of other pilots in the competition, and only cancel the task if there is no other fair option.

5.5 Score sheets

Shall be labelled Provisional and Official as appropriate, and marked with the date and time of issue.

5.6 Competition Validity

A Category 1 competition will be deemed valid for the purposes of awarding Championship titles if the sum of the daily winners scores are equal to or more than 1500 points, as determined by the authorised scoring formulas.

5.7 List of Penalties

5.7.1 Permitted Penalties

The Meet Director shall impose penalties for infringement of, or non-compliance with any rule or Local Regulation. The severity of the penalties may range from a minimum of a warning to disqualification as appropriate for the offence. Except where otherwise stated in this document or in the Local Regulations for the event, the penalties imposed by the Meet Director shall be at his discretion and may be one of the following:

- Warning.
- Operational disadvantage.
- Deduction of points. This may be a finite number of points or a percentage of the winner's score. A finite number may be up to the entire score of a pilot for that day.
- Alteration of placing order.
- Disqualification.

5.7.2 Application of Penalties

The Meet Director shall be consistent in the application of all penalties but may increase these penalties for repetition of the same offence by one or more competitor. Where there is more than one infringement of a rule in a single flight, and where progressive penalties are specified for that infringement, then the Meet Director may impose more than one penalty.

5.7.3 Specific Penalties

The following penalties will apply in all Category 1 competitions:

1st offence - zero for the day

2nd offence - expelled from the competition

• Wrong turn direction:

1st offence - warning

2nd offence – 100 points then doubling for every offence after that.

• Dangerous and aggressive flying

1st offence – warning

2nd offence – 100 points then doubling for every offence after that.

• Aerobatics after reaching the goal line:

1st offence – warning

2nd offence – 100 points then doubling for every offence after that.

• Top Landing after the launch window is open

1st offence – 100 points then doubling for every offence after that.

- Failure to report back:
- 1st offence zero for the day.

Subsequent offence – expulsion from the competition.

• Too much ballast (2.18.8):

1st offence - 100 points

2nd offence - zero points for the task

3rd offence – expulsion from the competition

Violation of Controlled airspace (2.29.2)
 2% of the pilot's task score deducted per meter when closer than 20m from prohibited airspace, vertically or horizontally.

[•] Cloud flying (2.18.6):

5.8 The World Pilot Ranking System (WPRS)

The WPRS is a system designed to rank all pilots who fly in FAI sanctioned competitions around the world. A separate ranking is produced for each of the flying disciplines of hang gliding and paragliding.

Each ranking is calculated from the results of FAI sanctioned competitions using the current WPRS formula to give each pilot ranking points.

Nation rankings are calculated by aggregating the individual WPRS points of a specified number of pilots from each nation.

Separate rankings per continent can be produced.

Separate rankings per year (from October 1 to September 30) can be produced.

Separate rankings per class of age (eg. under 26) may be produced.

6 SANCTION FEES

Sanction fees for FAI/CIVL events to be paid by the Competition Organisers of such events to FAI/CIVL are as follows:

6.1 1st Category Events

6.1.1 Amount of Fees

For all Category 1 events the sanction fee will be €3.20 per pilot per scheduled flying day, not including practice days or specific days dedicated to the opening and closing ceremonies. Notwithstanding this formula, sanction fees will not exceed:

World Championships and WAG in each class: €5,120

Continental Championships: €3,200

6.1.2 New Events

To encourage new Championships, the Sanction Fees payable by the organiser of a first-time 1st Category event is reduced by 50%.

6.1.3 Method and Timing of Payment

The top three nations in the WPRS at the time the Local Regulations are approved shall be designated to pay their entry fees to the FAI and this will be held as a deposit. If the event is deemed successful then the Sanction Fee is paid from these funds and the remaining monies are paid to the Competition Organiser.

Those countries which will pay their entry fees directly to FAI will be announced in the CIVL approved Local Regulations for the event. Any unpaid sanction fees, FAI officials' expenses and any performance financial penalties may be deducted from these entry fees.

6.2 2nd Category Events

The sanction fee for any 2^{nd} category event is the equivalent of the single entry fee (the pilot-participation fee, inclusive of such compulsory 'extras' such as lift-passes, etc., but exclusive of accommodation). The sanction fee is payable in euros and shall be a minimum of $\in 20$ to cover administrative costs. If an organiser of a 2^{nd} Category Event is found not to have checked each competitor's FAI Sporting Licence a warning letter will be sent by CIVL to the NAC for the first offence and for any subsequent offences a financial penalty will be imposed; this will be that the sanction fee will be doubles for the next sanction application from that country.

6.3 Payment of Fees

All fees have to be paid to FAI/CIVL before a competition starts.

Fee payments must be accompanied by a reference which includes the full name of the competition, the class(es) of competition and the name of the organiser. The clearing code (SWIFT/BIC) of the FAI's bank and the IBAN code must now always be included.

FAI CIVL bank account details:

Crédit Suisse Private Banking Rue du Lion d'Or 5-7 Case postale 2468 CH- 1002 Lausanne Switzerland

Account name Fédération Aéronautique Internationale Account Number (Euro): 0425-457968-32-6 IBAN Code: CH63 0483 5045 7968 3200 6 SWIFT/BIC Code: CRESCHZZ80A

7 PRE-FLYERS (WIND DUMMIES) & OTHER FLYERS

7.1 Objective

The object of pre-flyers is to assist the Meet Director in deciding when to start take-offs, and to provide information to competitors about the thermal prospects.

7.2 Timing of Flights

To give the Meet Director the information he needs, the pre-flyers must fly when and where he wants them to, even if this results in their landing out.

7.3 Limit of Flights

When competition flying begins, the pre-flyers have done their job and must land or fly in a designated area as soon as possible so that they do not interfere with competition flying; in any event they may not fly beyond the start gate.

7.4 Status and Expertise

Pre-flyers must be a part of the organization and receive similar benefits as other helpers. They must not be members of teams.

Pre-flyers should be pilots of equivalent skill to the competitors. It should be an honour to be chosen as a wind dummy and good ones are valuable at assisting in task decisions.

The status of pre-fliers and their important role in Championships should be recognised.

7.5 Other Flyers

7.5.1 Free Flyers

Free fliers and personnel associated with teams must not be permitted to fly the tasks or sections of it; it is particularly important that they do not approach goal fields.

7.5.2 Media

For each task, the Meet Director, after consultation with the Steward, will determine the press flying activity for the day. On days when media flying is to take place the Meet Director is to brief Team Leaders and FAI Officials in advance. It is mandatory for GPS to be carried by all press aircraft and for the pilot to maintain radio communication with the Safety Director; press aircraft are to fly down and land immediately if communications are lost.

7.5.3 Air Marshals

Where air marshals are appointed for a Championship they must fulfil the same eligibility criteria as are required of pilots (3.4).

7.6 Meet and Safety Directors

Neither the Meet Director nor the Safety Director shall fly while a task is in progress; end of a task is defined as when all competing pilots have reported back. This does not exclude either official from flying in a helicopter or other such aircraft to aid in a search.

8 SAMPLE LOCAL REGULATIONS

A newer version of these sample Local Regulations may be available from CIVL, organisers are advised to check for updates.

LOCAL REGULATIONS FOR

(Specify Continent e.g.EUROPEAN, or WORLD) PARAGLIDING CHAMPIONSHIPS



AT.	 	 	•••••
	 	 	•••••
ON	 	 	

ORGANISED BY

ON BEHALF OF THE FÉDÉRATION AÉRONAUTIQUE INTERNATIONALE

The text and numbering is not to be changed except with the agreement of CIVL at the time of making the Bid to hold the event. At this time the prospective organisers may propose additions or modifications to this CIVL Local Regulations document.

Spaces and items in brackets in this document are to be completed by the prospective organisers after agreement by CIVL. Section 7 references on the right are for use by Team Leaders, Jury, etc.

The title page of the Local Regulations must include:

LOCAL REGULATIONS FOR THE

CHAMPIONSHIP

These Local Regulations are to be used in conjunction with General Section and Section 7 of the FAI Sporting Code. Reference numbers for Section 7 used in this text should be crosschecked with the latest edition of Section 7.

Full title of the Championships

Location and country

Dates, including practice period, registration and opening ceremony.

Logo of FAI and of Championships

Organised by the Aero Club on behalf of the Fédération Aéronautique Internationale

Address to which any correspondence should be sent in advance of the event, and address of organising National Aero Club.

8.1 Purpose

The purpose of the Championships is to provide safe, fair and satisfying contest flying in order to determine the champion in each Class and to reinforce friendship amongst pilots and nations. (2.2).

8.2 Programme

Training, paraglider inspection, registration	to
Opening Ceremony	
First Competition Briefing	
Contest Flying Days	
Closing Ceremony, Prize giving (Reserve day or not)	

8.3 Officials

Competition Organiser Meet Director Deputy Director Key officials Meteorologist International Jury :	President Members	
Stewards		
		(Give nationality of Jury and Stewards).

8.4 Local Regulations

1	ENTRY	Section 7B References
1.1	The Championships are open to all Member and Associated Member countries of the FAI who may enter any number of competitors not exceeding plus an additional woman Entries must be made on the official Entry Form, which must include the entry fee, what is included and the closing date.	2.6.2 3
1.2	Applications, with fees paid, not received by the entry deadline may be refused.	
1.3	The following NACs will pay their entry fee directly to CIVL/FAI account:	6.1.3
2.	GENERAL COMPETITION RULES	

2.1	REGISTRATION.	2.14
	On arrival the Team Leader and members shall report to the Registration Office to have	
	their documents checked and to receive supplementary regulations and information. The end of the official Registration period is considered to be the official start of the	
	Championship. The following are required:	
2.2	Pilot qualifications & Pilot Experience Form	
	Evidence of competitor's nationality	
	Pilot's valid FAI Sporting Licence	
	Receipt for payment of entry fees by the closing date. Satisfactory evidence of glider airworthiness & Certified Glider Statement	
	Certificate of Insurance as detailed on Entry Form	
2.3	The Registration office will be open from to on	
	The closure of Registration is considered as the official start of the Championship.	
3	REST DAYS.	2.22
4	The policy on rest days shall be declared before the first competition day. COMPLAINTS AND PROTESTS.	2.5.6
-	A complaint may be made to the Meet Director or his deputy, preferably by the Team	12
	Leader, in writing, to request a correction. It should be made with the minimum delay and it	
	will be dealt with expeditiously.	
	If the complainant is not satisfied with the outcome the Team Leader may make a protest in	
	writing to the Director or his deputy. (See General Section chapter 5).	
	The time limit for protests is hours after publication of the provisional task results or	
	the results of the complaint, except that after the last contest task it is hours. The	
_	protest fee is It will be returned if the protest is upheld.	
5 5.1	TAKE-OFF METHODS Foot Launch from hill site. Give information on :	
5.1	Site names, locations, height of take-off, layout and area of grid, etc.	
6	RADIO TRANSCEIVERS.	2.20.2
	(State if radio transceivers are prohibited or permitted. Radios are for communication between competitors, Team Leaders, drivers and the organisers. Only frequencies	
	allocated by the organisers may be used. The above does not apply to ELTs incapable of	
	voice transmission. The use of GPS systems during competition flights is/is not permitted.	
_	(Give the Safety radio frequency)	
7	RETAKE-OFF A competitor will be allowed take-off (s) to attempt the task within the stated take-off	2.23.4
	period.	2.26.1
	A failed take-off attempt or safety problem arising immediately after take-off which results in	
	a landing will not count as one of the permitted number of take-offs. However, the pilot's	
	take-off time will be taken from the time of the first take-off attempt if a ground start is specified.	
8	TASK PERIOD.	
	Times of window open for take-off and times for the closing of the window, turn points and	2.23.5
	last landing will be displayed in writing. Any window extension policy will also be displayed in writing.	
	The minimum period of time that the launch window will remain open for the day to be	
	considered valid is	
	Launch Window Extension Time will be announced at the task briefing and may only be used when the launch has been closed for safety reasons.	
9.	WIND SPEED	
	The maximum wind speed in which a task shall be flown is This shall be measured	
	at (location).	
10		
	Scoring will use the most recent version of the scoring program, using the	
<u>10</u> 10.1	SCORING. Scoring will use the most recent version of the scoring program, using the most recent version of the CIVL GAP scoring formula. Nominal parameters will be	
10.1	SCORING. Scoring will use the most recent version of the scoring program, using the most recent version of the CIVL GAP scoring formula. Nominal parameters will be discussed and decided at the first Team Leader briefing	
10.1	SCORING. Scoring will use the most recent version of the scoring program, using the most recent version of the CIVL GAP scoring formula. Nominal parameters will be	
10.1 10.2	SCORING. Scoring will use the most recent version of the scoring program, using the most recent version of the CIVL GAP scoring formula. Nominal parameters will be discussed and decided at the first Team Leader briefing The map datum used will be WGS84 and the format for coordinates will be	
	SCORING. Scoring will use the most recent version of the scoring program, using the most recent version of the CIVL GAP scoring formula. Nominal parameters will be discussed and decided at the first Team Leader briefing The map datum used will be WGS84 and the format for coordinates will be	GAP

Annex A to Chapter 8 - Sample Local Regulations

CHAMPIONSHIP ENTRY FORM EXAMPLE

ENTRY FORM FOR

(Title of Championships, Dates, Location, Country)

Name of National Aero Club

Address _____

_____ tel/fax _____

We wish to enter the following competitors who qualify under the FAI Nationality or Residence Rules (General Section 3.7.):

Name	Nat/Res	Age	Sex	Comp. Class	Sporting Licence n°	CIVL ID n°	Pilot	Pilot Qualification IPPI card
Note that insura	nco documont	chould	ho pro	wided with	English transl	ation who	oro no	eessary.

• Note that insurance document should be provided with English translation where necessary

- Contact name and Tel number for medical emergency (e.g. next of kin)
- Medical details (blood group, allergies, etc.)
- Confirmation that qualification criteria met.
- Address /Tel number during competition
- Names of others sharing accommodation

The maximum number of gliders which may be entered is _____.

Name of Team Leader _____

Names/number of Assistants if known _____

Names/number of accompanying technical officials if known

ENTRY FEES. For each pilot (insert amount) For each assistant (insert amount) For the Team Leader (insert amount)

_

For each technical official (insert amount)
Total
This amount is enclosed/will be paid by (date) in the form of (currency)
The following is included in the entry fee:
I/We declare that the above information is true, and that all the pilots meet the required qualifications for entry to this competition (evidence attached) as per rule 5.11.of Section 7.
Signed
Name Position in NAC Date
INSURANCE . It is the responsibility of each competing pilot to ensure that he has valid insurance cover as follows:
Public liability risk: (give requirements)
 Personal accident/hospitalisation/repatriation (give requirements)
The following insurance may be arranged on arrival through the organisers:
The organisers will require competitors to provide the following proofs of insurance before flying:(details)
PUBLICITY. A passport type photograph and a short biographical note for each pilot and the Team Leader should be provided either with this Entry Form or at latest at Registration
GLIDER AIRWORTHINESS. The form of affidavit at Annex B is mandatory and must be signed by the pilot and witnessed.
WAIVER OF LIABILITY. The waiver at Annex C should be signed by the pilot, witnessed and produced at registration providing it is legally enforceable in the country hosting the Championship.

Annex B to Chapter 8 - Sample Local Regulations

CERTIFIED GLIDER STATEMENT

that I will fly in the (Name of event)

from ... to ... (dates)

is certified by one of the CIVL recognised certifying bodies (Test Houses). Furthermore I declare that it is in certified configuration and I undertake not to alter this configuration. I understand that I am the sole individual responsible for the integrity of my glider.

Signed on this date: ...

Signature of Participant ...

Printed name of Participant ...

Address of Participant: ...

Signature of Witness...

Printed name of Witness ...

Address of Witness: ...

If your glider is not a certified model or is not in certified configuration DO NOT SIGN THIS STATEMENT

Annex C to Chapter 8 - Sample Local Regulations

RELEASE OF LIABILITY, WAIVER OF LEGAL RIGHTS

Please read carefully. This is a release of liability, waiver of legal rights :

4. If any part of this agreement is determined to be unenforceable under the applicable law, all other parts shall still be given full force and effect and the agreement shall be completed in respect of the aspects covered by the part which is declared unenforceable as to give effect to the intent herein expressed to the fullest extent permissible by law. (Initials:......)

I HAVE CAREFULLY READ THIS DOCUMENT AND FULLY UNDERSTAND ITS CONTENTS. I AM AWARE THAT THIS IS A RELEASE OF LIABILITY, WAIVER OF LEGAL RIGHTS AND I SIGN IT OF MY OWN FREE WILL.

Signed on this date: ...

Signature of Participant ...

Printed name of Participant ...

Address of Participant: ...

Signature of Witness...

Printed name of Witness ...

Address of Witness: ...

9 GUIDELINES FOR ASSISTANCE TO A PILOT IN DANGER

All pilots must pack their gliders immediately after landing: a glider lying open on the ground means "I need help!" A pilot witnessing any kind of accident must try to inform the Competition Organiser as soon as possible using the safety radio frequency.

It is recommended that all pilots have first aid qualifications.

Calling procedure: "MAYDAY, MAYDAY, MAYDAY". Give details of:

- Nature and location of the accident.
- Position of the victim.
- Name of pilot reporting the accident.
- Description of pilot/glider in trouble.

9.1 Rescue Actions in Competition

9.1.1 The objective:

- To propose to the pilots a list of things to do when they are giving assistance to a pilot.
- To propose to the Competition Organiser an idea for a procedure for the rescue service.
- To push the pilots to assume their responsibilities in case of an accident, avoiding the possibilities of an excess of zeal, which could generate an excess of extra points.

This list could be used by the Meet Director and/or the Jury in order to attribute compensation points to the pilots who gave assistance.

9.1.2 Organization duties:

- A radio arrangement that covers the whole course.
- To make clear & precise decisions with the injured pilot and/or with the pilot who is giving assistance.
- If possible put the rescue aid in touch with the accident area.
- Transmit all information to the rescue aid (general state of the injured, location, etc...).
- Cancel the rescue action (if needed) if it was asked by some persons external to the competitions.

9.1.3 Obligations of the injured pilot.

If he is physically able, the pilot must:

- Take some landmarks in order to facilitate the location of the accident zone and the altitude of the accident and the GPS co-ordinates.
- To make contact with the organisation from the air by radio or by mobile phone (better radio contact).
- Alert message like My name is...number....

9.1.4 Obligations of pilots who witness an accident.

If at all possible, the pilot must:

- Contact control and state that: I am a witness of an accident at such place.
- The injured has a glider of such construction....., such colour......
- I can/can't land close to him.
- What must I do?
- If possible, His name is.....his number is......Can he speak, can he move ?

9.1.5 Waiting for the organization decision and then

Land near by, or stay in the air, close to the accident for a better localisation, or go on with the task.

9.1.6 If radio contact with the organization is impossible

- Throw a flare.
- If there is another pilot near by, or in radio contact with you ask him to contact the organization landing near a telephone, stay in an area that allows the maximum contact with the pilot in order to give information about how the rescue is progressing.
- If you are alone, you have to judge according to the area, the impact, the presumed state of the pilot, whether you would do better to land nearby the injured pilot or land near to a telephone.

9.1.7 Further information to give to organization on reaching the injured pilot

- Accessibility of the injured, distance of the 1st road, trees, slope, cliffs, etc.
- State of the injured pilot: conscious/unconscious, pulse, breathing, mobility, opened fracture/closed fracture, internal/external haemorrhage etc.

9.1.8 **Protect & rescue the injured pilot**

- Avoid injuring yourself, land only if you can do so in total security.
- Approach calmly to the injured pilot. If possible approach from the side or from below in order to avoid falling stones.
- Secure the zone.

9.1.9 Once discovered

Once the rescue team have the location of the injured pilot, prepare the area for the arrival of a helicopter (fold up the gliders) and protect the injured pilot:

- Do not move him.
- Cover him if he is cold.
- Speak to him even if he is unconscious.
- Find out if his vital functions (pulse, breathing) are efficient and do not intervene if you are not competent.
- If you have no choice, intervene medically mouth to mouth/heart massage.

10 PARTICIPANT INCIDENT POLICY

10.1 Policy

This policy provides guidelines for censuring the conduct of competition participants with respect to their behaviour towards CIVL representatives, officials or other competitors at CIVL sanctioned meets.

These participants are competitors, Team Leaders and ground crew. The CIVL representatives are Stewards, Jury members or Technical directors. In addition other meet officials may be considered CIVL representatives under this policy.

In general, practical rulings and other decisions adversely affect the scores of one or more pilots. These pilots, their Team Leaders or team members may be angered by these decisions.

It is reasonable to expect argument and disagreement on the part of these individuals but abusive language and excessively loud delivery are not acceptable

In addition physical abuse / threats / (hitting, kicking or spitting) is totally intolerable.

The guidelines below are provided for such abusive behaviour.

10.2 Procedure

A full report of the incident must be delivered to the CIVL Bureau as soon as possible after the event. The report should be accompanied by the names and addresses of witnesses if any. The Bureau or a specially appointed committee will review this report, make enquiries and where necessary choose a procedure from the following options.

10.3 Lesser Offences

These offences consist of the use of moderately abusive language or hitting an official with an object not causing physical damage (liquids, paper, dirt, etc.).

Punishment (in order of severity):

- The offending individual and his/her Aero club receives a letter of reprimand from the CIVL
- The offending individual is required to send a letter of apology to the offended official before he is allowed to participate in another CIVL sanctioned event.

10.4 Serious Offences

These offences include the use of excessively abusive language, hitting an official with fists feet or other body parts as well as hitting with solid objects (sticks, rocks etc.) or otherwise causing bodily abuse (tripping pushing etc.)

10.4.1 Punishment

in order of severity:

Note. The punishments in the lesser offences may be invoked as well as the following:

- The offending individual may get a point reduction from his or her score. If the offender is a Team Leader, the point reduction may be for the entire teams overall score.
- The offending individual may be banned from CIVL sanctioned events for a specific period of time including a lifetime ban.

The Meet Director has the power to immediately ban or disqualify a pilot for physical attack on any official.

Abusive behaviour is considered unsportsmanlike like conduct and should be treated as such. Likewise abusive behaviour on the part of CIVL official is considered unprofessional conduct and will be dealt with a similar manner as above.

Punishment will be elimination of the official from the roster of acceptable Steward, Jury, Judge or Technical Directors.

11 EQUIPMENT SAFETY STANDARDS & DOCUMENTATION

11.1 Paragliders and Associated Equipment

11.1.1 Competing gliders

11.1.1.1 Airworthiness

All gliders and associated equipment shall be of sufficient performance and standard of airworthiness to meet the demands of international Championships.

11.1.1.2 Classification of Paragliders

In 2014, paragliders permitted to fly in FAI 1st Category Championships must be *EN926-Certified*, (or homologated). These are gliders that have successfully passed testing to EN926-1 and EN926-2 and been awarded the appropriate certification (EN-A, B, C or D) by an approved Test House. Paraglider models must be certified 90 days prior to the start of the Championship.

From 1st of January 2015, paragliders permitted to fly in FAI 1st Category championships must follow the regulations defined in the CIVLCompetition Class (CCC) Requirements document. All paraglider models must be commercially available 90 days prior to the start of the championship.

From 1st of January 2015, EN certified paragliders will be permitted to fly in FAI 1st Category championships as long as they comply with the Permitted EN certified paragliders regulations defined in the CIVL Competition Class Requirements document.

11.1.1.3 Proof of Airworthiness

In 2014: EN926-Certified Paragliders: Demonstrated by a paraglider certification / homologation certificate from a CIVL-recognised test organisation, incorporated into the glider. Pilots will be required to sign the Certified Glider Certificate provided as an Annex to the Sample Local Regulations. The organisers have the right to refuse any glider not of acceptable standard or configuration.

11.1.1.4 Pilot Experience Declaration

All competing pilots (irrespective of their glider class) must complete the Pilot Experience Declaration form (Annex A to this Chapter) outlining their general flying experience and specific experience and skills with their current glider. The form should be submitted on-line to the organiser prior to signing it at physical registration.

This information is not intended to be used as part of a qualification or selection process. Its purpose is to make pilots aware of their skill levels (or lack thereof).

This data will not be made public, but may be used in case of incidents.

NACs should make sure that the pilots they register have reached the 'basic' level of skills listed In Annex A, for the glider they are flying.

11.1.2 Modifications to a glider

Modifications to a glider that take the glider outside of its certification are not permitted. Concessions to this rule are made to cover the case of essential repairs (see 11.1.3. Damage to a competing glider).

11.1.3 Damage to a competing glider

Any major damage shall be reported to the Meet Director without delay and the glider may then be repaired. Any replacement parts must conform exactly to the original specifications. If permission is given by the Meet Director to replace the glider temporarily or permanently for reasons of damage or loss or theft beyond the control of the pilot, it may be replaced by an identical make and model, or one of similar or lower performance.

11.1.4 Equipment check

All paragliders must be made available to the Competition Organiser during the period of registration, for an acceptance check, in the configuration in which they will be flown. After the opening of the launch window on the first scheduled competition day no changes of paraglider may be made except in the case of damage (see 11.1.3.).

11.1.5 Airworthiness Checks

At any time during the Championships the organisers and FAI officials have the right to inspect any competing glider and, if necessary, ground it for safety reasons. They may also apply any other penalties listed in these rules and the Local Regulations for non-compliance with class or airworthiness standards.

11.1.6 Check Procedures for Gliders

In competition: There will be checks during the competition. Where possible checks will be made at the goal field, but on request a pilot should, with the minimum possible delay, deliver his glider to the HQ for checking.

11.2 Other Equipment

CIVL recognises that some pilots will choose to trade performance, cost, comfort, convenience, etc. over safety in their choice of personal safety equipment. The results of accidents and injuries affect not just the pilots who may injure themselves due to lack of protection, but friends and family, and the sport as a whole. History shows us that injuries could have been prevented with simple means of better personal protection. E.g. crushable foam in helmets.

CIVL also recognises the fact that pilots are personally responsible for their own and others' safety at all times, both in competition and free flying. No rules or equipment can prevent accidents when human factors are involved in decision making. However certain safety equipment can in some cases prevent severe injuries without incurring major negative factors for pilots. E.g. parachutes.

CIVL will therefore mandate use of some personal safety equipment, and will set minimum standards of that equipment where needed.

11.2.1 Harnesses

All pilots in 1st Category events must fly with a harness certified to EN1651, LTF09, or LTF03. The harness must be equipped with a back protector certified to LTF09 or LTF03. From 1st May 2016, all pilots in 1st Category events must fly with a harness and back protector combination that has been tested to LTF09.

11.2.2 Helmets

All pilots competing in 1st Category events must wear a helmet certified to either EN966 (HPG), ASTM 2040 (Snow Sports) or Snell RS-98 (Snow Sports) at all times whilst flying.

Annex A to Chapter 11 – Pilot Experience

Pilot Experience Declaration

All competing pilots (irrespective of their glider class) must complete the Pilot Experience Declaration form outlining their general flying experience and specific experience and skills with their current glider. The form should be completed online in the pilots' WPRS profile. Completed forms will be provided to the organiser prior to physical registration.

This information is not intended to be used as part of a qualification or selection process. Its purpose is to make pilots aware of their skill levels (or lack thereof).

This data will not be made public, but may be used in case of incidents.

NACs should make sure that the pilots they register have reached the 'basic' level of skills listed below, for the glider they are flying.

Pilot Name: CIVL ID: Team (Nation): Championship:

A. Pilot skills

The basic skills necessary to fly in a 1st Category competition are the ability to:

- Take off and land safely.
- Fly in a crowded environment, with respect for the rules and other pilots.
- Navigate a safe path through the air, avoiding areas of turbulence and rotor.
- Handle the wing correctly in the air to avoid spins and stalls.
- Feel the wing and use correct inputs to avoid collapses, even in extreme turbulence.

Once the minimum level of competence has been reached, the pilot must further improve his safety by acquiring the skills below:

- Controlled management and recovery from asymmetric and symmetric collapses: managing correct collapse proportions and recovering without cascading events.

- Developed collapses: ability to cope with auto rotational G forces and disorientation, and show good recovery.

- Dealing with riser twists: untwisting.

- Controlled entrance and recovery from full stall; symmetric full stall entrance whilst keeping the span (without the tips touching); controlled full descent without rotation and clean recovery by building the span completely before flight.

- Effective recovery from tip cravats.

- Appreciation of spin point; show the ability to reach the point of spin and react immediately.

Regular SIV trainings are recommended.

B. Pilot experience

1. Approximate total flight time in hours:

- 2. Approximate thermal flight time during the last 12 months:
- 3. How many competition tasks have you flown in last 5 years:
- 4. What has been your best WPRS ranking?
- 5. What is your current WPRS ranking?
- 6. How familiar are you with the following manoeuvres or incidents?

It is strongly recommended that manoeuvres are practised above water and in a safe or supervised conditions (boat, life vest, etc.).

- N = Never tried
- O = tried Once or more times
- P = Proficient
- $\hfill\square$ Search for the spin point
- □ Frontal collapse
- □ Asymmetric collapse
- Parachutal stall
- □ Full Stall
- □ Fast descent (> 6 m/s)
- \Box Other (please specify)

7. Have you visualised doing the above manoeuvres? (it can be very useful at low cost and risk).

8. Flight time in hours with your paraglider:

9. Main reserve parachute Make: Model: Max Certified Load: Last Repack Date:

10. Second reserve parachuteMake:Model:Max Certified Load:Last Repack Date:

Signed (at physical registration):

Date:

12 ADVICE ON PREPARING A PROTEST

The current version of the CIVL Jury & Steward Handbook contains comprehensive instructions on the procedures involved when a protest is submitted at a 1st Category Championship. These notes are intended as a guide to Team Leaders or individuals preparing protests.

12.1 Hierarchy of Rules

The hierarchy of rules will be:

- FAI General Section.
- Section 7, i.e. this book.
- The Local Regulations.
- Any supplementary notices issued subsequently which may have had an effect upon the published rules.

12.2 Procedure

Prior to submitting a protest you must have sought redress of the problem by means of a complaint to the Meet Director. If your complaint is resolved the procedure stops there, if it is not you may proceed to a Protest and the deadlines for these are specified in the Local Regulations, together with the protest fee. The Meet Director should note the time that a protest is presented to him and pass it to the Jury President without delay.

Protests are submitted by a pilot's Team Leader on his/her behalf. This is the case even where a Team Leader may not agree with the protest. If the pilot has no separate Team Leader he/she may submit the protest personally.

Each protest must be in writing, in English and be accompanied by the protest fee. If the protest is upheld the fee will be returned. It should be headed with the Championship title and the name and nationality of the protestor.

It should be clear what the protest is against e.g. against a decision that the pilot infringed a rule (or rules) or against the penalty awarded for that infringement (points deduction, zero score, DSQ etc. It may not be just a general complaint against the organisers.

It may be that both of the above are protested e.g. "I protest against the decision that I infringed Rule ##. In addition I believe the penalty awarded to be too severe if I had infringed that rule".

The protest should state what redress the protester wants and which rules he/she believes are relevant.

The protest should finish with signature, date and time.

If the protest is against more than one thing the reasons, explanations etc. should be kept separate so as to assist the Jury. For each element of the protest the following should be stated (where applicable):

- (a) The reason you believe the decision or penalty is wrong (quoting Rule numbers if they support the case). E.g. it may be that you believe another pilot has been treated differently in similar circumstances.
- (b) Any witnesses you believe will support your version of events.
- (c) Any mitigating factors.

Where possible you should submit written evidence from any supporting witnesses with your protest.

The Jury should deal with the protest as soon as possible. This may involve interviewing witnesses, obtaining evidence form the Meet Director, other officials and the Steward. Since the competition has to continue while this is going on people may be seen separately. The Jury may announce their decision at the end of hearing the evidence or may consider matters further on their own before reaching a decision. When a decision has been made it will be put in writing, signed by all Jury members and copies made for the Jury members, the Meet Director, the protestor and for posting on the official notice board together with the protest.

13 AWARDS CEREMONIES AT 1ST CATEGORY EVENTS

13.1 Introduction

In the past, organisers of FAI 1st Category Championships had no clear guidance on how to structure award ceremonies. As a result, the standard of these ceremonies has varied greatly from one event to another and was sometimes of unacceptable quality. To ensure consistency at all FAI 1st Category event ceremonies, and guarantee that minimum standards of dignity and protocol are adhered to, a standard format for Awards Ceremonies at FAI Category One events has been agreed and is the basis for the following protocols.

13.2 Award Ceremony Procedure

13.2.1 Preparation

The awards podium, FAI flag and the flags of the medal winners and National Anthem of the individual Gold Medal winner and the winning team will be prepared in advance. For team medal presentations the large FAI medal is for the NAC entering the team and will normally be presented to the Team Leader. The small FAI medals are for the individuals in the team. If there are more small medals supplied than there are official team members then the excess medals are to be returned to the FAI Jury President for disposal.

The awards podium will be set up in the following configuration:

- Silver: Left-hand side (as viewed by spectators) Second highest podium (2)
- Gold : Centre Highest Podium (1)
- Bronze: Right-hand side The same height or slightly lower than Silver (3)

A person from the organising staff should escort medal winners to a medal staging area.

13.2.2 Order of Presentation

To avoid individual medal winners being called to the podium more than once for individual presentations (*most will also be involved in team medal presentations*) it is suggested that the order of presentation is:

- FAI Diplomas to competitors in reverse order i.e. first the pilot placed 10th, then 9th and so on through to the pilot placed 4th.
- Individual medals presented in reverse order i.e. Bronze then Silver then Gold together with their FAI Diplomas.

After a suitable time for photographs the individual winners leave the stage, or podium, and the team presentations are then made, again in reverse order with the team placed third being called first, followed by the silver medal winners and finally the champion team.

13.2.3 Procedure

The announcer will introduce the award ceremony and then announce each category/class (as appropriate) receiving medals as the winners move into the podium area in order and take up a position behind the awards podium. A member of the organising staff should be on hand to guide competitors to the appropriate position and the order in which competitors move into the area must be in a sequence so as to position the medal winners behind the correct podium.

The announcer must mention who (with appointment or title) will award the medals (this may be the FAI President, Air Sport Commission President, his/her designee or a local dignitary).

The winning pilots or teams will be called forward by name and country, one by one separately, and in reverse order i.e. Bronze – Silver - Gold. The medal winners will step up onto the podium only when called by the announcer.

The first Medal-winning individual or team (Bronze) will step up onto the podium, and the medal will be awarded. Next the Silver-medal-winning Individual or Team will be called to the podium and will receive the medal, followed finally by the Gold medal presentation, using the same procedure. A moment will be allowed after the award of each medal for photographs.

After all medals have been awarded, the anthem of the Gold Medal-winning individual or team will be played as their country's flag is raised (if the winner is not representing a country, play the FAI anthem). The flagpoles must be of different heights, with the tallest in the centre for the flag of the 1st placed competitor or team, and two shorter ones to the right and left for the 2nd and 3rd placed competitors or teams. All flags must be raised to the top of the poles. The flag poles must be of an appropriate height for their location, so as to give a distinguished look to the flag ceremony.

The individual or team winners will pose for group photographs for a minute before stepping off the award podium.

First, 2nd, and 3rd placed competitors, and 1st, 2nd, and 3rd placed National teams, must attend the awards ceremonies. Furthermore, all competitors are expected to attend the awards ceremonies.

13.2.4 FAI Diplomas

FAI Diplomas are presented to the top 10 competitors in the overall classification. This will result in those placed 1st, 2nd and 3rd receiving both a medal and a diploma.

13.2.5 Additional Persons

No additional persons should accompany individual medal or diploma winners into the presentation area. For team presentations the officially registered Team Leader may accompany his team.

14 RULES FOR GPS FLIGHT VERIFICATION

14.1 General

14.1.1 1st Category Events

Flights in 1st Category Championships will be verified using GPS track-log evidence. The FAI have the right to use all data collected in 1st Category events, including track logs, and may publish such data.

14.1.2 Approval

Any system of GPS flight verification must first be approved by the relevant CIVL Committee as being secure and suitable for the purpose of verifying competition flights. From 1st January 2015, see also the new rules on distance and altitude measurement included in CIVL GAP - Centralised Cross-Country Competition Scoring System for Hang-Gliding and Paragliding.

14.1.3 Notification

Where GPS flight verification is to be used, the competition organisation may only use flight verification software that has been evaluated by the relevant CIVL Committee as being suitable and secure. The organiser must publicise a minimum of 3 months before the start of the event what approved (by the relevant CIVL Committee) software will be used (by name and version number) and the types of GPS instruments that will be supported.

14.1.4 IGC Standard Equipment

Competitors who wish to use IGC standard equipment are welcome to so, provided the competitor provides all necessary hardware and software, and all IGC standards are properly followed.

14.2 GPS use

14.2.1 Back-up GPS

A pilot may use multiple GPSs for verification and backup and may submit multiple tracklogs to the scorer. The evidence will be chosen so that the pilot's best possible score, from all correctly obtained data, will be taken for flight verification.

14.2.2 Multiple Tracklogs

Pilots may submit evidence for a flight using data from two (or more) GPS units, each covering part of the flight as long as the Meet Director is satisfied that the data was obtained by the pilot submitting it during the task it is offered as evidence of.

14.2.3 Tracklog Submission

Flight evidence submitted may only be submitted for the claimed flight.

14.2.4 Registration of GPS Units

Pilots must lodge the make, model and serial number of all GPS devices that they intend to use during the competition with the competition scorer. If the device a pilot nominated is damaged during the competition the pilot may wish to use an alternative device. The Competition Organiser or launch marshal must be given the make, model and serial number of this alternative device prior to a pilot launching to fly a round for which the pilot hopes to use the device's tracklog for verification.

The Meet Director must ensure that each pilot has a unique make, model and serial number combination (i.e. no pilots are sharing devices) and they or their assistants must check the device's make, model and serial number prior to every task verification. Any GPS submitted which does not match the lodged information may be rejected for verification.

14.3 GPS Data

14.3.1 Pilot Tracklog Requirements

The pilot must provide an unambiguous tracklog that shows without doubt that the data was collected;

- By the pilot of the hang glider on the flight in question.
- Of the declared turn point co-ordinates from the correct location in the correct sequence.
- Between the takeoff and landing.
- With all relevant information being present on the tracklog.

14.3.2 Missing track log

If a pilot can produce no track log, written verification by launch officials of take off within the authorised launch window will result in that pilot being scored to minimum distance rather than given a zero score.

14.4 General Verification Rules

14.4.1 Minimum Track-Log Points

A pilot's track log must contain sufficient track log points to verify all control features of the task that has been set, except that 14.4.7 may be applied for a start. In the event of doubt about track log validity 14.5.9 will apply.

14.4.2 Minimum Track-Log Evidence

The verification software must confirm that all points used to verify the flight occurred at reasonable times (e.g. on the day in question, between the start of the task and the end of the task, and showing the correct chronology of start and turn points).

14.4.3 Missed Features

If the track log downloads successfully but shows that a pilot has missed feature(s) that the pilot was claiming. The backup track log(s) is to be checked. If no backup exists, or if the backup also fails to provide verification, no other means of verification shall be allowed and the pilot's flight is awarded as the "best flight" that the available GPS evidence verifies.

14.4.4 Time based disputes

Where CIVL GAP is the scoring system a pilot without evidence of start time will be given the start time equal to the start gate opening time. Otherwise, if the launch is within the start sector, and the pilot launches during the start window, but fails to provide proper evidence of start time, then the pilot is awarded a start time equal to the start window open time.

14.4.5 Airspace Infringement and Cloud Flying

Where infringement of airspace is considered possible it is the responsibility of the pilot to produce tracklog or barograph evidence that this did not occur.

14.4.6 Rejection of Tracklog

The Competition Organiser has the discretion to reject any tracklog, or part thereof if he feels it does not show sufficient evidence that the claimed data is genuine. In such cases the pilot is to be awarded zero points for the round.

14.5 Pilot Responsibilities

14.5.1 GPS Equipment

Each pilot must ensure that he/she has equipment that is secure and compatible with the approved GPS flight verification software that is to be used. The makes and models that will be accepted for flight verification during a competition will be publicised prior to the start of the competition. All pilots must as a minimum fly with one GPS unit capable of recording altitude as part of the track log.

14.5.2 Operating Parameters

Pilots will be required to correctly set up the operating parameters of their GPS instruments. Failure to correctly set up their GPS instruments may lead to penalties being applied.

14.5.3 Landing Verification Form

Pilots will be required to correctly fill out a landing form with all relevant flight and landing information for every flight. Pilots are to sign the form to certify the authenticity of the information that they have provided. Failure to do so may lead to penalties being applied.

More stringent rules may be imposed by the competition organisers provided that they are included in the approved Local Regulations. Note: The portability of paragliders may necessitate further rules.

15 THERMALLING RULES & TECHNIQUES

It is apparent from the experience of many pilots and officials at category 1 events that quite a few pilots do not know how to thermal effectively and safely with a large group of pilots. Despite the CIVL qualification requirements for the entry of these events, not all countries teach proper technique and etiquette, or may not know the universally accepted procedures. In order to enhance the safety of competitions, these rules are presented, which must be read and understood by all pilots entering CIVL sanctioned competitions.

15.1 Aggressiveness

One of the biggest problems in competitions with many pilots is the over-aggressiveness of certain individuals. Over-aggressiveness in crowded skies can lead to mid-air collisions, which can lead to fatalities. Nearly every pilot in a crowded thermal would like to circle tighter to better use the core, but it is impossible to do so without a great disruption of the entire circling group. A pilot that makes close passes to others or avoids clearing all turns endangers everyone, and risks the anger of his fellow pilots which may cause later confrontations. An overly aggressive pilot ultimately hurts his or her own long-term competition results.

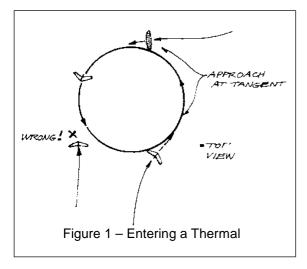
Meet directors are required to deal with overly aggressive and unsafe pilots in the following manner: The pilot should be given a warning as soon as a confirmed report of the pilot's dangerous behaviour is presented. If the pilot doesn't stop the dangerous behaviour immediately, the pilot must be removed from the competition.

15.2 Entering a thermal

15.2.1 First rule

The first rule of entering a thermal is to turn in the same direction as the pilots already in the thermal (either clockwise or counter clockwise). This rule holds strictly even if the thermal is entered well above or below the previous pilot(s). The reason for this last point is that often, lower gliders will climb more quickly and may eventually be at the same level as the higher gliders. Also, in crowded skies it is common for many pilots to join a thermal and pilots coming in between two pilots turning different directions will not know which way to turn. Often this factor results in several groups of pilots at different levels turning in different directions. When these groups merge, chaos and endangerment occurs.

So it must be stressed: Always enter the thermal in the same direction as a previous pilot no matter what the height separation. Often pilots have a turn direction preference, which induces them to turn opposite to the direction already established. Pilots with such strong preferences should not enter a competition until turning to the undesirable side is practiced to the point that the pilot is able to automatically turn in either direction.



Which way should a pilot turn when entering a thermal in which pilots are turning in opposite directions? This problem is common enough and difficult. If the pilot is closer to one group (above or below), it's best to turn in the direction of that group. A pilot approaching a thermal with other pilots at similar height must circle in the same direction as the first pilots that reach the thermal

In general, if a pilot is midway between an upper and lower group it is best to circle in the same direction as the upper group, as these gliders cannot be seen well. If the lower group climbs more quickly, these gliders can be easily seen and the turn direction reversed if required. Do not wait until they are at your level to reverse, since it may result in a mass confusion as some pilots change direction and others don't. Besides, the reason they are climbing up to you may be that their turn direction is more efficient due to a rotating thermal.

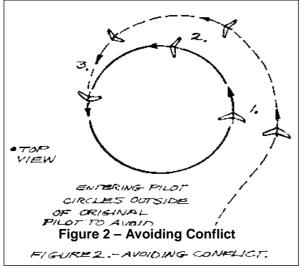
15.2.2 Second rule

The second rule for entering a thermal is to approach the thermal tangentially to the other glider's circle on the side where he or she is flying away from you. This procedure allows a simple turn to be made to follow the previous pilot's circling path even if both pilots are at the same level (see figure 1).

Approaching a thermal circle at any point other than the tangent (where the joining pilot's flight path just touches the circle diameter) is *extremely dangerous*. Pilots doing so are guilty of inducing confrontations and possible mid-air collisions.

Never fly through the middle of a thermal circle.

It is ideal to arrive at a thermal circle when the pilot already circling is on the opposite side of the circle. The pilot who has established the circle must be watched to see where the tangent point is on the side of the circle being entered. By watching the pilot for two or more 360-degree turns as the thermal is approached, a suitable entry point can be determined and the entering pilot can safely join the circling pattern.



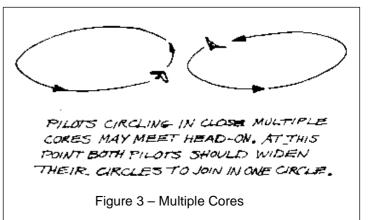
Sometimes the circle is reached when the circling pilot is on the entry side of the thermal. In this case, the approaching pilot should circle on the normal side, but further out from the centre to give the other pilot room to continue to circle with no variation in the established pattern. The entering pilot should then start circling in the same direction with a bigger radius as shown in figure 2, which will soon allow room behind the other pilot so that the ideal path can be joined by tightening up the turn. Naturally, the pilot already circling should maintain a regular circle, both so the other pilot can judge where to be, and to maintain the core position. Cooperating in this manner is what the top pilots do in order to fly more efficiently and assure safety.

15.3 Multiple Cores

Quite often multiple thermal cores exist in close proximity to one another. This feature presents a real problem in crowded skies, because these cores often merge as the thermal rises higher. In this instance, when a good core is encountered as a thermal climb is approached, which way is it best to turn? There are benefits and problems relating to turning in either direction. If the turn direction of the nearby circling pilot is adopted, it is possible to enter the established circle simply by making a wider turn as the other core comes closer. On the other hand, the turning gliders will be approaching head-on at the near part of the circle as the cores merge (see figure 3).

If the approaching pilot chooses to circle in the opposite direction, there is not as much head-on confrontation, but the pilot must do a full turn reversal to join the other circle as the cores merge. If other pilots have joined the new circle, this turn reversal can create great confusion and potential conflicts. For the latter reason it is recommended to turn in the same direction as other pilots in a nearby core.

Often thermals can be broken with light multiple cores appearing for a few turns then disappearing. This situation may be a result of weak heating, wind or an inversion layer. When a group of pilots are trying to work such conditions, conflicts can result. Generally, the only safe policy is to use common courtesy and good airmanship. If the cores are shortlived, it doesn't make sense to rush around like crazy towards each pilot that tightens up in a better core. All this does is create conflict with other gliders and the erratic pilot will usually miss the core while knocking out the original pilot or lower ones coming up.



The best policy is to wait until the climbing pilot is clear and enter the core without conflict. That way the entering pilot can tighten up successfully and gain the best climb. Blundering through the group trying to grab everything that is marked will just anger the other pilots who then won't cooperate and will do everything they can to block you're the offending pilot's progress. Remember, overly aggressive pilots ultimately hurt themselves psychologically.

In broken thermals, all pilots should orbit in the lifting area and allow a pilot that hits a surge of lift to tighten up and climb above. That way the crowding becomes less and everyone will have a better chance of getting up. Remember, in such conditions all pilots are your helpers, at least until you get close to goal. The weaker and more rare the lift, the more you need other gliders around to cover more area to find thermals. If you play the game of forcing others out of the lift you find yourself alone in an often fruitless hunt for lift.

15.4 General Rules

When a pilot is thermaling in a crowd, the main rule is to maintain constant awareness. That means looking around continuously to avoid conflicts. You must look to the outside of your turn as well as inside, for often gliders outside of you get forced inward or circling path get offset. Do not get confused by the mass of gliders above or below you. Focus on the ones at your level and a bit above and below.

The second important rule is to maintain a regular, predictable turning circle. Try to keep the same radius turn without varying it so other pilots know where you are going to be as they come around each time. Some pilots get fearful as the crowd increases and they flatten out their turns. This results in a reduce climb rate for everyone and even more crowding as more pilots end up at the same level. Maintain as tight a turn in the core as possible for maximum climb so pilots get spread out vertically, not horizontally.

Two pilots on the same level can work together very nicely at quite steep banks. To do this, maintain a constant bank and remember, as long as you can't see the other pilot he or she has either climbed above you or is on the exact opposite side of the circle and you will not hit. If you flatten out you may end up with a conflict. Three pilots can also work together in this manner if each pilot is very careful to keep a regular circle and the lift is smooth. Four pilots at the same level are too many for the efficient use of most cores.

Be aware of the fact that it always appears that the other pilot is going around your circle. This visual mirage makes you think that the other pilot is turning flatter than you. Don't make this perception error and flatten out or you'll cause conflicts. The only way to tell who is turning flatter is to see who catches up to whom. If you are catching up to the other pilots, you are turning more steeply, and vice versa.

Many pilots use techniques of quickly altering their turns when surges of lift pass through. This practice is overly aggressive in very crowded situations and will eventually get reported with a subsequent penalty. No pilot has the right to endanger others for his or her gain. Pilots should study available publications regarding thermal techniques and thermal procedures.

16 COMPETITION SAFETY PRESENTATION

16.1 General

A safety meeting attended by all pilots in a CIVL category 1 competition is required. Only by presenting the safety matters relating to the specific site and conditions can there be reasonable assurance that all pilots will have access to the important local safety information. It is mandatory for all pilots to attend such a meeting.

One method of compelling pilots to attend the meeting is to not allow a pilot to score who has not attended the meeting and signed in on a pilot list under the control of an official. Another way is to do the GPS downloads and serial number check-ins at the meeting. There may be a certain amount of resistance to such a mandatory meeting, but even very experienced pilots do not know all the unique factors of a particular site until they have flown there many times. Any very experienced pilot who knows the site may be recruited to help with or put on the safety meeting. It goes without saying that those pilots with lesser skill, experience or judgement will benefit greatly from such a meeting.

The meeting could be scheduled at two different times before the competition starts, to allow some flexibility in individual schedules. In exceptional circumstances, the Safety Director may brief a pilot individually, providing it is before the opening of the first task window.

16.2 Safety Meeting Topics

The following outline consists of items that should be covered in a safety meeting. The potential topics are not limited to this list and should be tailored to the site, the discipline and the conditions involved.

16.2.1 Equipment

16.2.1.1 Gliders

Present a discussion of gliders appropriate for the site and conditions. If, for example landing fields are few and far between or a long way out from the mountain, pilots flying gliders with lesser performance may be cautioned to leave the mountain before getting below a given point. Any type of disallowed gliders for safety reasons should be announced.

Remind pilots to pre-flight their gliders carefully and inspect them for over-all integrity before the meet begins. Remind pilots that shipping damage is common enough and sometimes hidden.

16.2.1.2 Harnesses

Remind pilots to inspect their harnesses and parachute attachment. Review the ballast rules and possibly suggest ballast limits if the site presents a challenging takeoff.

16.2.1.3 Parachutes

Pilots should be reminded to inspect their parachutes and informed of any parachute repacking services available. A review of the parachute emergencies should be presented. The dangers of landing under canopy should be reviewed followed by the procedures once the pilot has landed.

16.2.1.4 GPS units

Pilots should be reminded and walked through the procedures for setting their GPS units to the proper meet settings (map coordinate system, coordinate decimal placement, time, etc.)

16.2.2 Communications

16.2.2.1 Numbers & Frequencies

Pilots should be given the cell phone numbers and radio frequencies for reporting emergencies as well as retrieve and reporting in that they are safe.

16.2.2.2 Rescue Procedures

Review the necessity for a downed pilot to move or bundle up his or her glider immediately if they are uninjured. Pilots should be informed what to do as a victim in the case that they can communicate. A safety card with the meet numbers and what a rescuer should do must be given to all pilots and must be in his or her possession during flight. It should be written in the local language.

16.2.2.3 Procedures for pilots observing an accident.

These should be presented; review the Section 7 rules concerning aiding an injured pilot and inform pilots of the policy on awarding points. Discuss the desirability of remaining aloft above an injured pilot to aid communication and guide ground vehicles, with consideration to the possible arrival of a helicopter.

Most of the above matters are fairly uniform from meet to meet. The real things that can change at different venues are the nature of the terrain and weather factors as presented below. The most important topic at some sites will be the weather factors.

16.2.3 Physical Aspects

Review any particular matters that present challenges or greater risks due to the nature of the site. These may be (but are not limited to) the presence of water, antennas, power lines, cable cars, microwave towers, known turbulent areas, regions with few or hilly landing areas, regions with venturis (high winds).

16.2.4 Launch Procedures

If launches present a particular challenge (flat, or treacherous in a crosswind, etc.) discuss the limits of safe launching. Review the Launch Director's signal to allow launch and the intended method to avoid too much crowding above launch (such as stopping launches or a mandatory clearing of launch by pilots in the air).

16.2.5 Conditions

Certain areas are notorious for changing conditions and such expected changes should be reviewed to inform pilots what to expect, what the general timing is and how to best handle the conditions. The general daily variation of conditions should be presented so pilots can be prepared. A short discussion of the necessity to launch earlier rather than later can perhaps reduce last minute scrambling (and thus reduced safety) to get off within the launch window.

16.3 Personal Health Matters

Since Cat 1 meets are typically run over consecutive days for a week or more, many pilots will be flying longer than they are used to. Thus they may run out of energy somewhere in the middle of the meet. When accumulated fatigue sets in, pilots have poorer judgment and may make random errors. Safety is greatly compromised in this case.

16.3.1 Rest and Nutrition

Although it may be futile, it is our duty as organisers to remind pilots to get ample sleep each night. Furthermore, proper nutrition goes a long way towards maintaining energy levels.

16.3.2 Hydration

Finally, one of the biggest factors in aviation accidents is dehydration. Pilots must be reminded to drink adequate liquids throughout the morning of the flight, just before the flight and during the flight. Also hydration after the flight is critical. Mention the dehydrating effects of all alcoholic drinks, and coffee or tea as well as sodas containing caffeine. Meet organisers are advised to have adequate water available at launch for pilots as well as staff. Naturally, desert areas require double attention to these important matters.

16.4 Airspace and Other Hazards

Pilots should be presented with a map clearly delineating the prohibited airspace (including the pertinent altitudes) and other areas that must be avoided (such as congested areas or irate landowners). Non-landable areas due to landowner hostility or lack of adequate fields should be presented on this map as well.

GLOSSARY OF TERMS AND ABBREVIATIONS

This section amplifies a number of terms which are used in the main text and gives some generally accepted definitions and abbreviations relevant to air sports

Alphabetical

2D GPS	GPS model which does not include altitude encoding in the track log
3D GPS	GPS model which includes altitude encoding in the track log
Aircraft	See Chapter 2 for definitions, page 2 - 1
Altitude	The vertical distance from mean sea level (MSL). See also `QNH', and `Height'.
AMSL	Above Mean Sea Level
ASC	Air Sport Commission (List, page 1-2), responsible for a specific Sporting Code section.
AUW	All Up Weight / Mass
С	(Temperature) - Celsius
Certification	The signature on and preparation of certificates and other documents concerned with the process of
Continoation	flight verification with a view to validation of an FAI Flight Performance
CIVL	Commission Internationale de Vol Libre, the International Hang Gliding Commission
C of A	Certificate of Airworthiness
CP	
	Control Point
daN	decanewton, unit of force. 1 daN is the force of the Earth's gravity on a mass of approx. 1 kg.
EN	A standard issued by the European Committee for Standardization, the EU standards body
FAI	Fédération Aéronautique Internationale, with its headquarters in Lausanne
g	Acceleration due to gravity (9.81 m/sec ²)
G	Multiple of gravity force on an aircraft under acceleration
Geodetic Datu	m - The mathematical model of the earth (and its orientiation to the earth) which is used in laying out
	the positional reference system (lat/long, kilometre grid, etc) before the map projection process is
	used to transform the three-dimensional surface of the earth model (including topographical features
	and the reference grid) into a flat map sheet. Some 200 Geodetic Datums (GD) are in current use
	and generally were chosen for the `best fit' of their particular mathematical model to the shape of the
	earth over the map area concerned. Lat/long figures, to be unambiguous, should quote the GD used
	which is normally given in the data at the edge of each map. The WGS 84 Datum is generally
	accepted as the best simple mathematical model for the <u>overall</u> shape of the earth, and is an ellipsoid
	with an equatorial radius of 6378.1370 km and a polar radius of 6356.7523 km, and is centred on the
	earth's centre and orientated to the spin axis. PC-based transformation programs are available which
	convert latitudes and longitudes from those relevant to one Geodetic Datum, to WGS 84 or other
	Datums. Differences vary from a few metres to a few kilometres. These differences are not errors,
	each lat/long figure is perfectly correct, it is only the different GD (world mathematical model) which
	changes the lat/long figures for a given point on the earth's surface. Therefore, for distance
	calculations to be accurate, the lat/longs of points at the beginning and end of the leg concerned must
	be with respect to the same G (see para 7.3.1.1). The calculations themselves use these
	standardised lat/longs, applied to a distance calculation formula based on the FAI earth model given
	in para 7.3.1.1. The WGS 84 Datum can be used in deriving lat/longs for long distance calculations
	and is used by ICAO and national aviation agencies in defining highly accurate standardised runway
	datums for the future use of GPS as a runway approach aid.
Geodesic	The shortest distance between two points on the surface of an ellipsoid.
GLONASS	Global Orbital Navigation Satellite System, the Russian GNSS system similar to the US GPS
GNSS	Global Navigation Satellite System (Generic term for all systems such as the Russian GLONASS and
	the US GPS)
GPS	Global Positioning System (US GNSS System presently managed by the Department of Defense)
GPS (2D)	GPS model which does not include altitude encoding in the track log
GPS (3D)	GPS model which includes altitude encoding in the track log
GS	The General Section (of the FAI Sporting Code)
Height	The vertical distance from a given height datum such as the take-off place. See also `QFE', and
	`Altitude'.
HG	Hang Glider
Homologation	The validation of a Flight Performance by an NAC or FAI for record purposes. Also the process of
	approving a particular model of glider for competition purposes.
hPa	Hecto Pascal (Pressure unit, equal to a millibar)
Host	When used in conjunction with NAC this refers to the NAC in whose territory the event is run
IAS	Indicated Airspeed
ICAO	International Civil Aviation Organisation (HQ in Montreal, Canada)

ISA min m/s MSL NAC O	International Standard Atmosphere - The ISA to be used for FAI matters is given in ICAO Document 7488 tables 3 and 4. It assumes a temperature and pressure at sea level of 15°C and 760 mm of mercury (or 1013.25 mb/hPa), and a constant temperature lapse rate from sea level of 6.5°C per 1000 m (1.98°C/3.56°F per 1000 ft) rise in height, up to a height of 11,000 m (56.5°C) which is assumed to be the Tropopause, above which constant temperature is assumed. Pressure figures from this ISA are used in calibration of barographs, because although the real atmosphere varies from day to day, for calibration purposes a set of internationally agreed figures are needed so that all calibrations are to the same datum, whether or not such figures correspond to `true' height on a given day. A similar principle is used in calibrating pressure altimeters for aircraft, so that all aviation activities have a common standard of pressure height indication in the cockpit. Minute, unit of time (UT), compared to `arcmin' which is 1 minute of angle Metres per Second Mean Sea Level National Airsport Control (FAI Class) - Hang Gliders and Paragliders
O O&R	Out and Return
00	Official Observer
PA PG	Paragliding Accuracy Paraglider
Program	Computer software to perform a well defined task such as scoring
Programme	A scheduled series of activities
PWC QFE	Paragliding World Cup Pressure Setting which indicates zero altitude when at airfield height
QNH	Pressure Setting which indicates height above sea level
S7	Section 7 of the FAI Sporting Code i.e. this section. Also sub-sections 7A to 7D.
Shall	See under `Wording'
Should	See under `Wording'
Space STOL	Above the earth's atmosphere, in earth orbit or above Short TakeOff and Landing
TAS	True Air Speed
TP	Turn Point
UT	UTC to the local hour convention
UTC	Universal Time Co-ordinated (ex-GMT)
Validation	An act of ratification or official approval. In FAI terms, the act of approving a Flight Performance (or an element of one such as reaching a Turn Point) for FAI purposes.
Verification	The process of checking and assembling evidence with a view to validating a Flight Performance
Vs	Stalling Speed
WAG	World Air Games
WGS 84 Wording	See under `Geodetic Datum' The use of "shall" and "must" implies that the aspect concerned is mandatory; the use of "should"
wording	implies a non-mandatory recommendation; "may" indicates what is permitted and "will" indicates what is going to happen. Words of masculine gender should be taken as including the female gender unless the context indicates otherwise. <i>Italics are used for explanatory notes</i> .
WPRS	World Pilot Ranking Scheme. A CIVL designed and administered system of ranking pilots from FAI
	sanctioned competition results.